


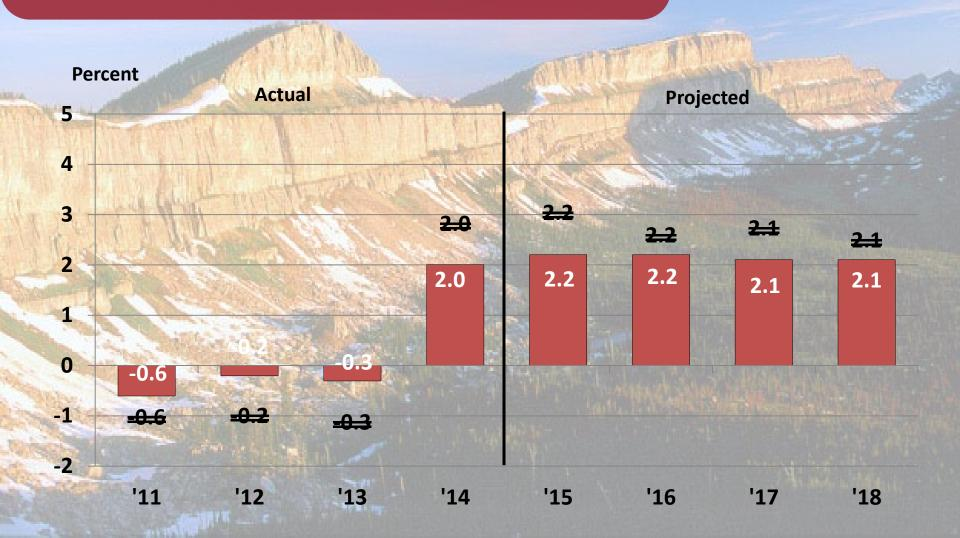
Cascade County's Economic Base 2013-2015

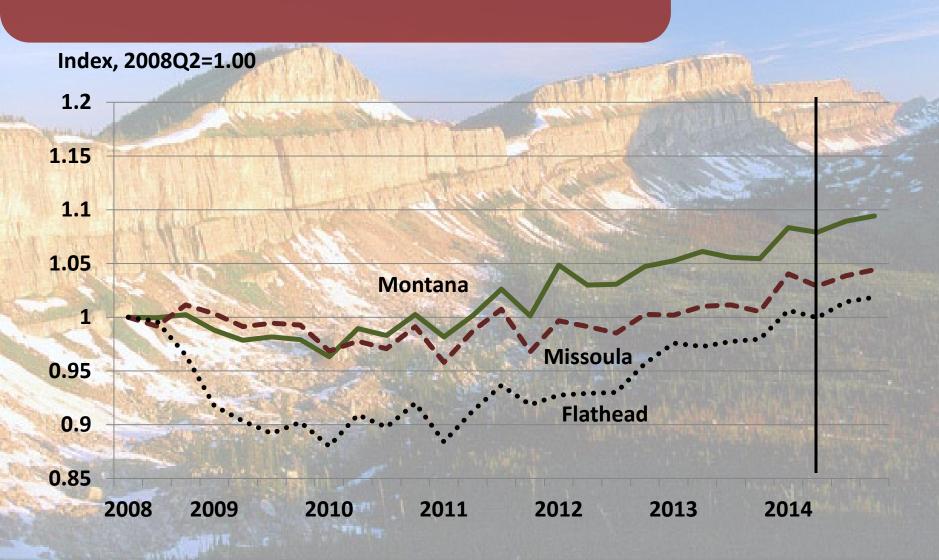
The state of the s	The state of the s	Feb. '15	Aug. '15
Other Basic	6%	And the second s	The second second
Agriculture and Related Trade Center-Wholesale, Retail,	3%	Down Slightly	Weather?
Finance	4%	2015 Hopeful	Asurion?
Manufacturing	9%	New Plants Open	Strong Growth
State Gov't and Higher Ed.	8%	Pay Freeze Over	/
Transportation	10%	Energy Growth	1
Trade Center-Health Care	8%	Costs vs Demand	Y Want of the second
Federal Civilian	12%	Headwinds	Declines
Malmstrom AFB	40%	???	No unit transfers
Construction		End of Drag?	

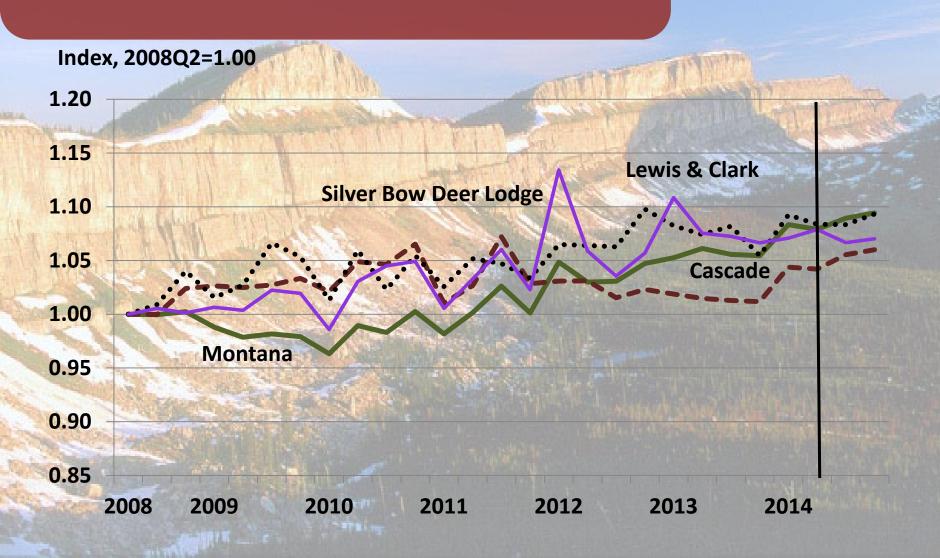
Actual and Projected Change in Nonfarm Earnings, Cascade County, 2011-2018

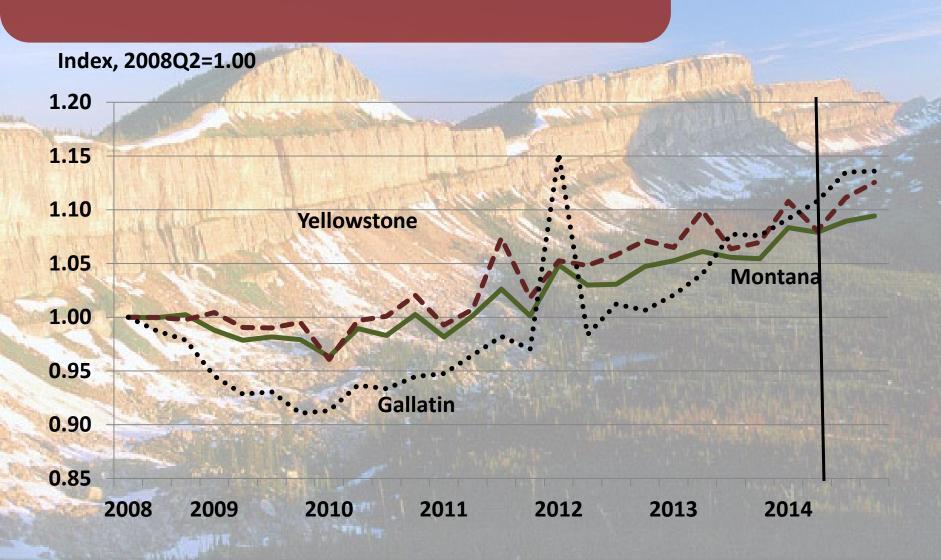


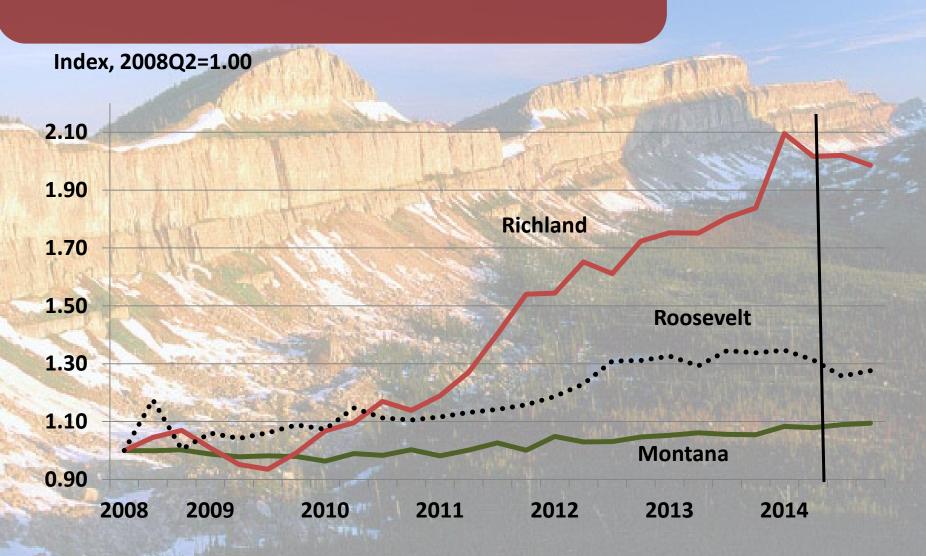
Actual and Projected Change in Nonfarm Earnings, Cascade County, 2011-2018

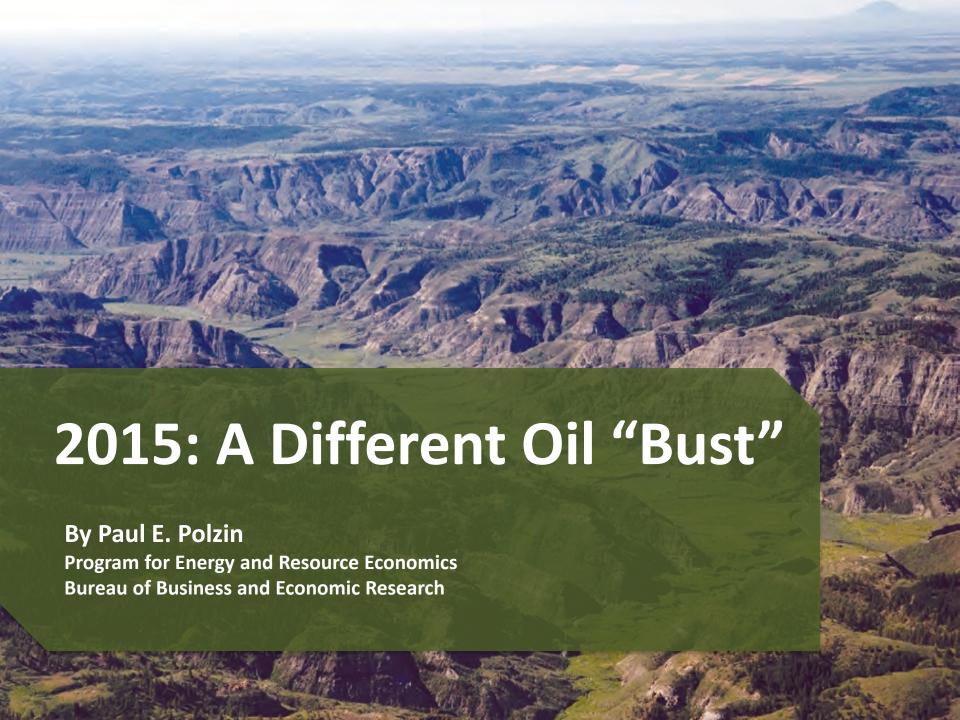




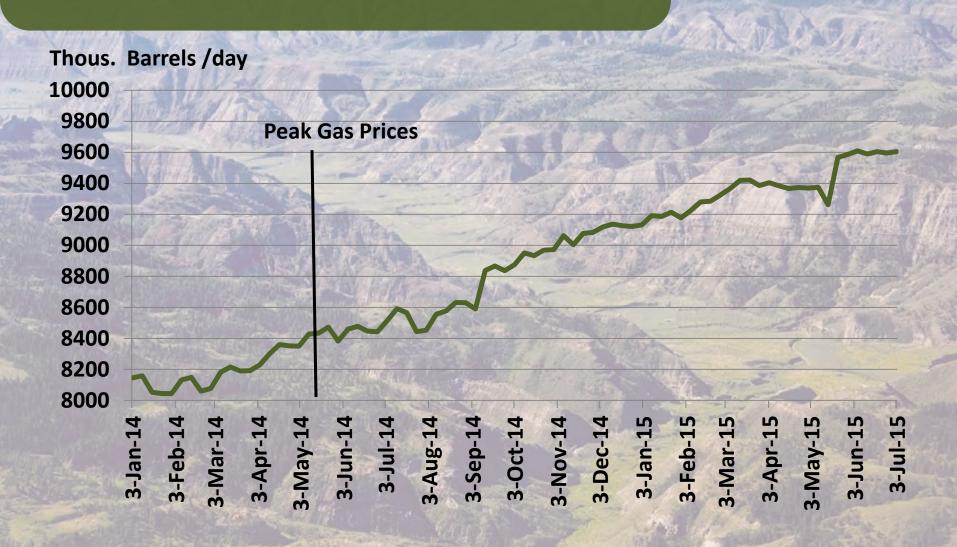




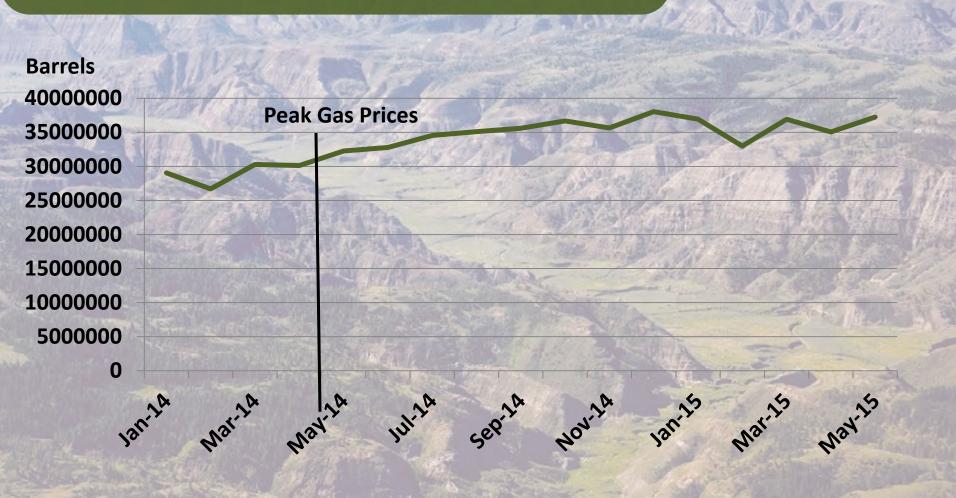




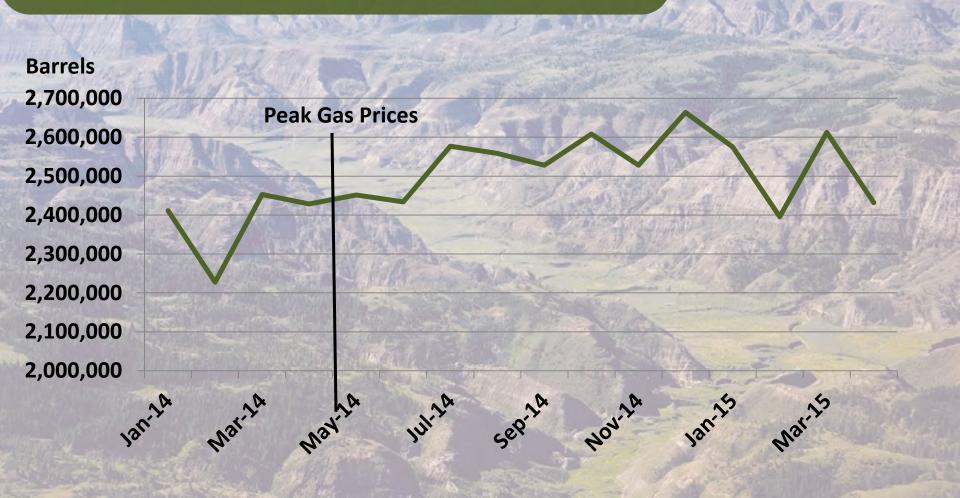
Weekly U.S, Crude Oil Production, 2014-2015



Monthly Oil Production, North Dakota, 2014-2015



Monthly Oil Production, Montana 2014-2015



Monthly Employment, Mining and Logging, Montana, 2014-2015



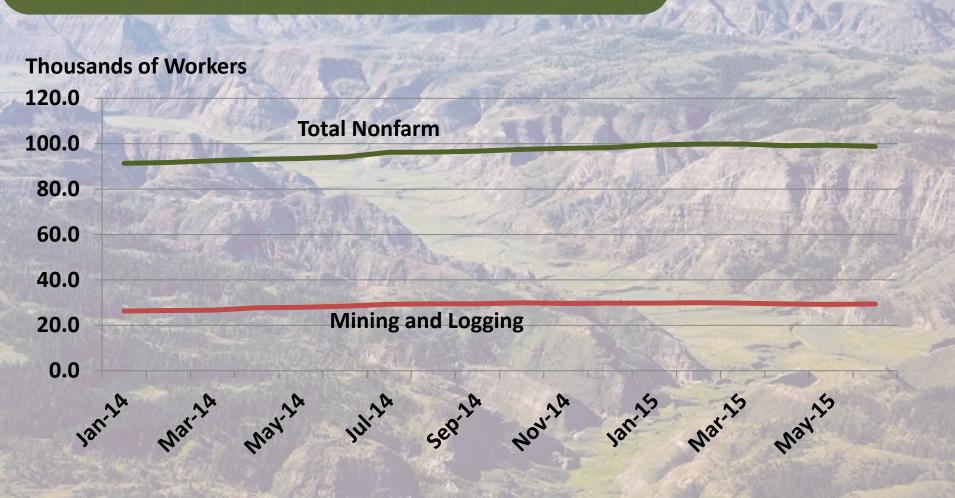




Economist, July 4, 2015, P. 53

"Midland has witnessed multiple booms and busts since the 1920s. Graced by Ferraris during the 2012-2014 boom, its highways are now populated by pickup trucks. Some 20,000-30,000 temporary workers have left."

Monthly Employment, Midland, TX Metro Area 2014-2015



"Oil bust leaves energy states in the dust" - money.cnn.com (June, 10 2014)

"What happened after the North Dakota oil boom went bust?"


- The Atlantic (June 27, 2015)



North Dakota Department of Mineral Resources

House Appropriations Committee 01/08/2015

Lynn D. Helms, Director



http://www.oilgas.nd.gov

http://www.state.nd.us/ndgs

600 East Boulevard Ave. - Dept 405 Bismarck, ND 58505-0840 (701) 328-8020 (701) 328-8000

	Breakeven	Rigs	
		12/12/2014	1/7/2015
Billings	\$44	2	1
BOT-REN	\$52	5	4
BOW-SLP	\$75	2	3
Burke	\$62	3	2
Divide	\$73	4	6
Dunn	\$29	28	26
Golden Valley	\$52	0	1
McKenzie	\$30	64	59
McLean	\$77	1	0
Mountrail	\$41	33	28
Stark	\$37	0	1
Williams	\$36	40	35
		183	166

Breakeven costs reflect a price at which new drilling would cease. The price at which production from existing wells would be shut-in is \$15/bbl.

1/8/2015

