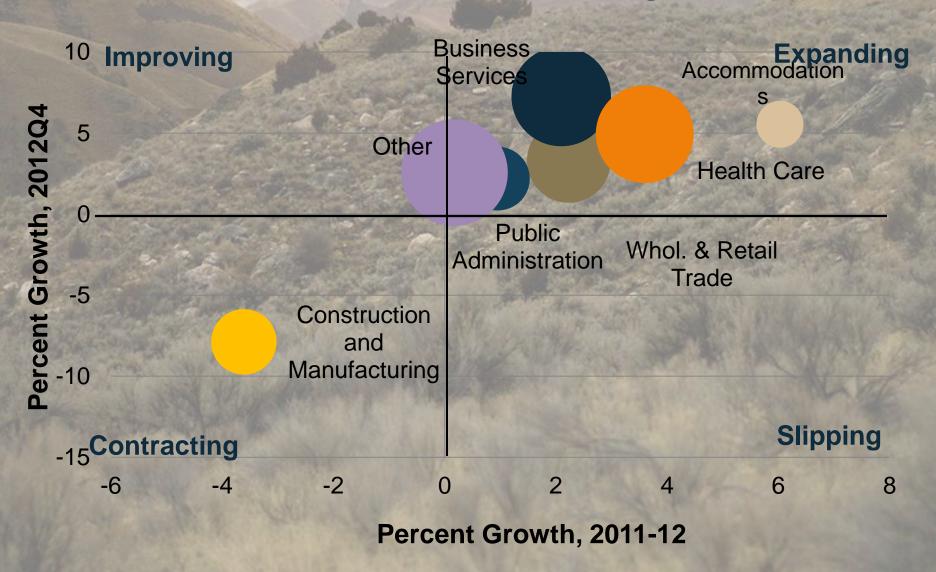
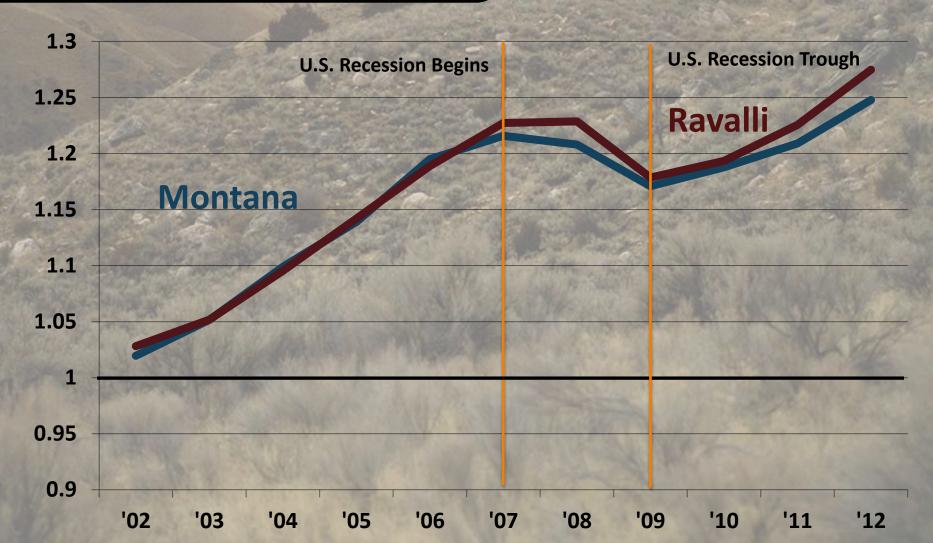


Missoula County

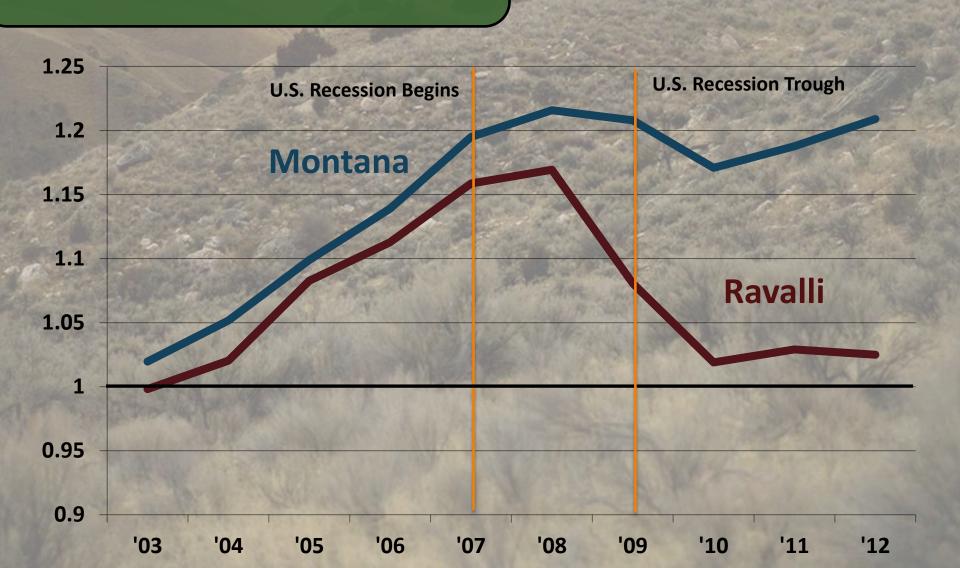
Percent Growth, Real Wages







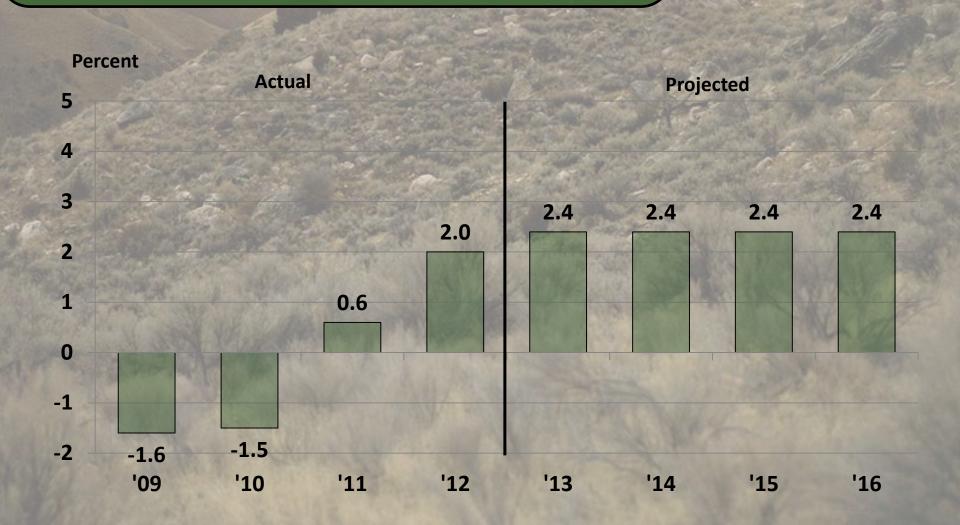




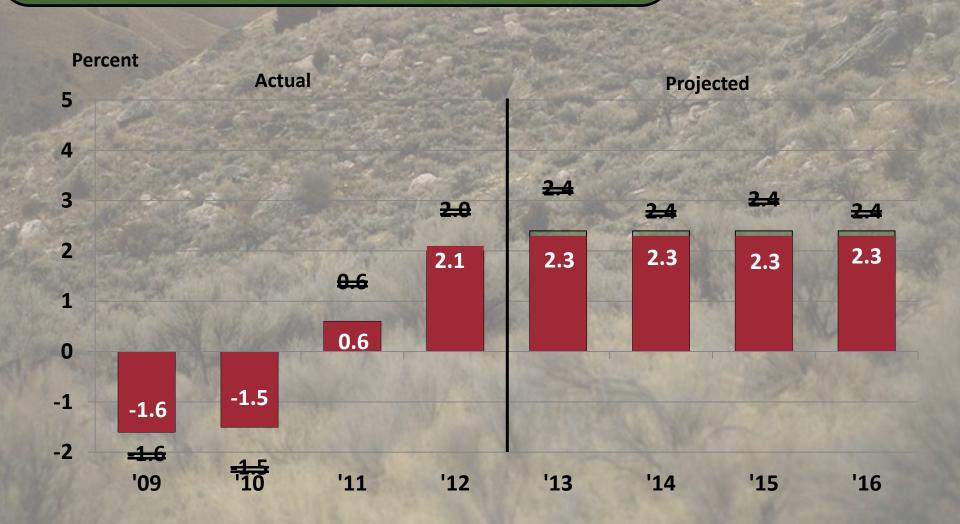
Missoula County's Economic Base 2011-2013

	00	Feb. '13	Aug. '13
Other	6%	Transportation Equip	ment
Nonresident Travel	7%	Modest Growth	
Transportation	11%	Energy Growth	
Wood and paper	7%	Hint of Recovery	✓
Federal Gov't	15%	Stable at Best	
Trade Center medical	14%	Slowdown Over	
Trade center retail, service	19%	Prof. Services Recovery	Weak Retail
UM, Other State	21%	Pay Freeze Over	Still in Negotiations
Construction		2012 Honoful	Conflicting Donorts
Construction		2013 Hopeful	Conflicting Reports

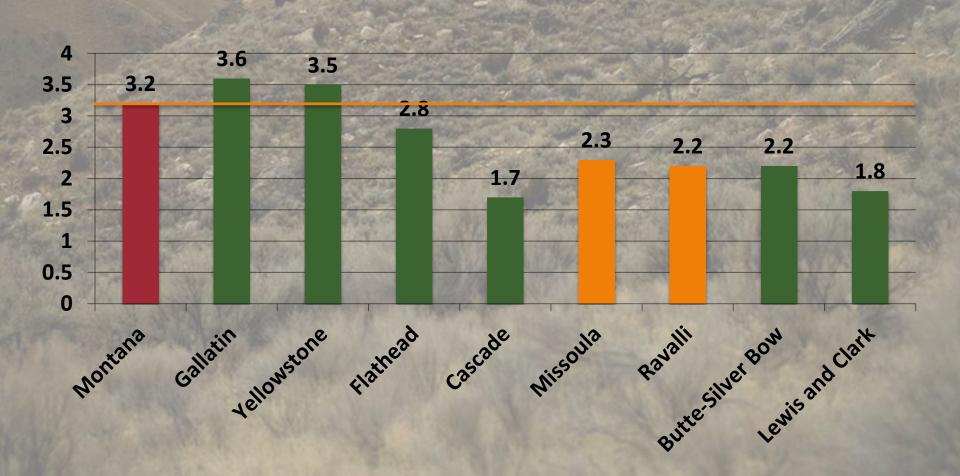
Actual and Projected Change in Nonfarm Earnings, Missoula County, 2009-2016



Actual and Projected Change in Nonfarm Earnings, Missoula County, 2009-2016



Projected Annual Percent Change in Nonfarm Labor Income (in Constant Dollars) 2013-2016











Federal Gov't Spending: **Local Impacts**

By Paul E. Polzin

Director Emeritus

Bureau of Business and Economic Research

The University of Montana













Federal Government Spending, 2010

	Total	Per Capita
U.S.	\$3,276,422,000,000	\$10,460
Montana	\$10,758,000,000	\$10,873

Top Two	Per Capita	Rank
Alaska	\$17,762	1
Virginia	17,008	2

Bottom Two	Per Capita	Rank
Minnesota	\$8,366	49
Nevada	7,321	50

Federal Government Spending by Category

	Percent of Total	
Category	U.S.	Montana
Retirement & Disability Payments	28	32
Other Payments to Individuals	25	22
Grants	21	27
Procurement	16	8
Salaries and Wages	11	11

	Total Federal Spending	
	Dollars	Rank
Montana	10,873	21
Cascade County	12,575	14
Flathead County	5,886	50
Gallatin County	6,931	56
Lewis and Clark	25,831	3
Missoula County	7,490	45
Silver Bow County	9,828	34
Yellowstone County	7,647	43
Top Two		
Daniels County	46,368	1
Roosevelt County	26,017	2
Bottom Two		
Stillwater County	6,112	55
Gallatin County	5,886	56

	Retirement and Disability	
	Dollars	Rank
Montana	3,440	8
Cascade County	4,185	20
Flathead County	3,662	29
Gallatin County	2,143	55
Lewis and Clark	3,608	31
Missoula County	2,847	51
Silver Bow County	3,816	24
Yellowstone County	3,148	48
Top Two		
Daniels County	7,472	1
Sheridan County	5,898	2
Bottom Two		
Gallatin County	2,143	55
Toole County	2,040	56

	Other Payments to Individuals	
	Dollars	Rank
Montana	2,426	28
Cascade County	2,029	38
Flathead County	1,174	53
Gallatin County	816	55
Lewis and Clark	2,114	35
Missoula County	1,306	51
Silver Bow County	2,462	32
Yellowstone County	1,438	48
Top Two		
Daniels County	12,601	1
Sheridan County	8,609	2
Bottom Two		
Gallatin County	816	55
Rosebud County	246	56

	Grants	
	Dollars	Rank
Montana	2,971	11
Cascade County	2,105	18
Flathead County	888	49
Gallatin County	1,832	23
Lewis and Clark	16,528	2
Missoula County	1,853	22
Silver Bow County	2,395	14
Yellowstone County	1,235	38
Top Two		
Daniels County	22,609	1
Lewis-Clark County	16,528	2
Bottom Two		
Golden Valley County	286	55
Petroleum County	283	56

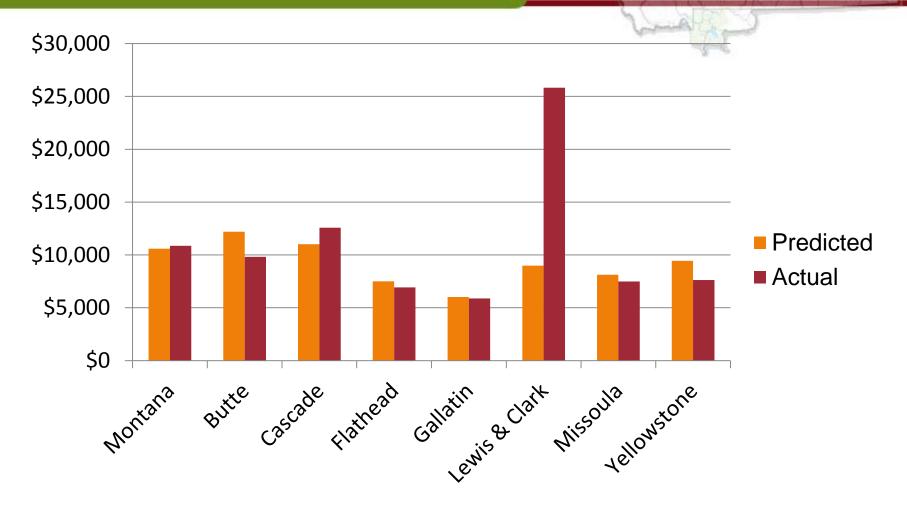
	Procurement	
	Dollars	Rank
Montana	828	42
Cascade County	1,313	11
Flathead County	498	26
Gallatin County	419	31
Lewis and Clark	956	12
Missoula County	533	24
Silver Bow County	389	32
Yellowstone County	755	15
Top Two		
Roosevelt County	6,785	1
Glacier County	3,675	2
Bottom Two		
Fallon County	71	55
Sweet Grass County	67	56

	Wages and Salaries	
	Dollars	Rank
Montana	1,207	18
Cascade County	2,935	2
Flathead County	707	29
Gallatin County	677	31
Lewis and Clark	2,623	3
Missoula County	950	22
Silver Bow County	765	28
Yellowstone County	1,070	19
Top Two		
Jefferson County	3,902	1
Cascade County	2,935	2
Bottom Two		
Stillwater County	258	55
Lake County	233	56

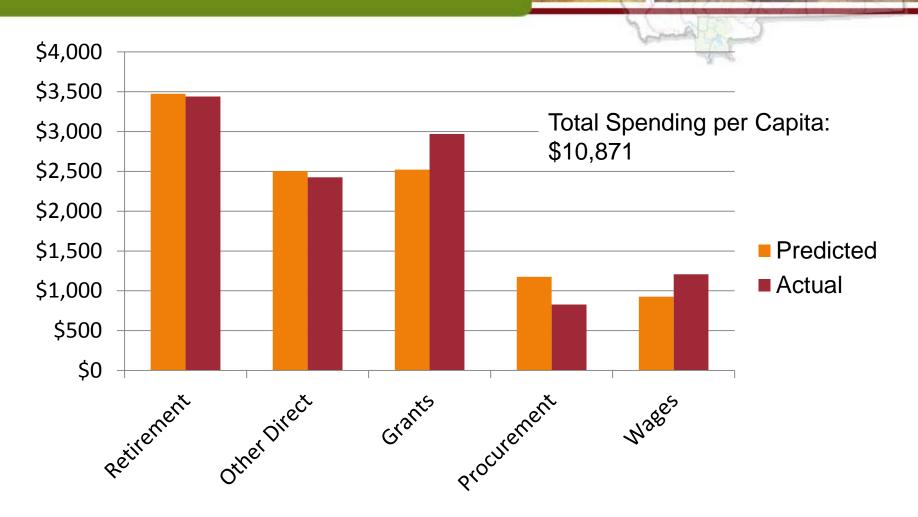
Statistical Predictors of Per Capita Federal Spending:

- Poverty
- Population Density
- Reservation
- Percent over 65
- Per Capita Income
- Square Miles

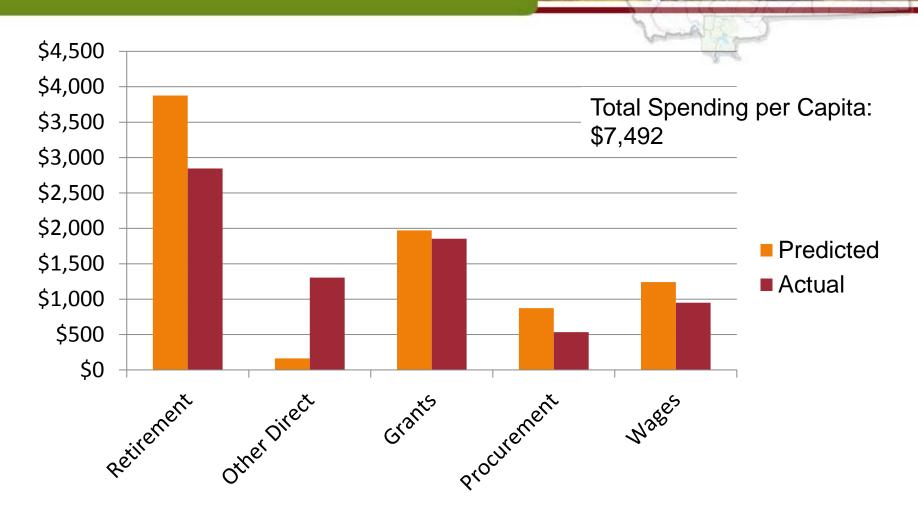
Per Capita Federal Government Spending by County Actual vs. Predicted, 2010



Per Capita Federal Spending by Category, Montana Predicted vs. Actual, 2010



Per Capita Federal Spending by Category, Missoula Predicted vs. Actual, 2010





Questions?