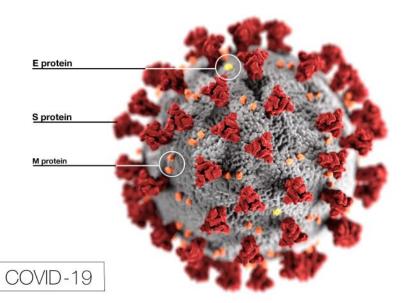
Healthcare

Dr. Robert Sonora

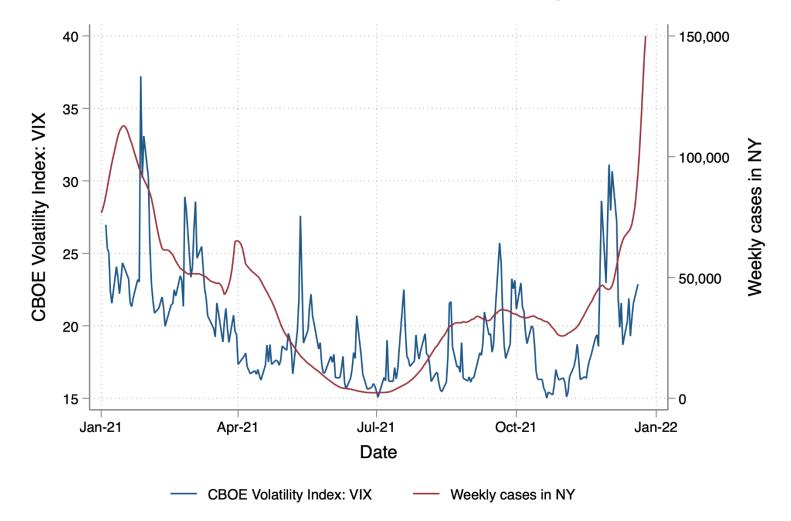
Associate Director | Director Health Research Bureau of Business and Economic Research Senior Research Professor University of Montana







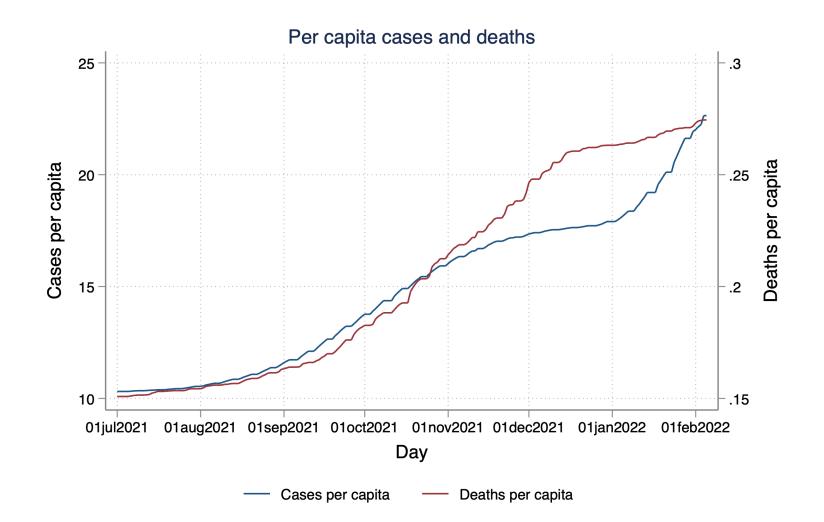
Financial market impact: the VIX index and new weekly cases in NY





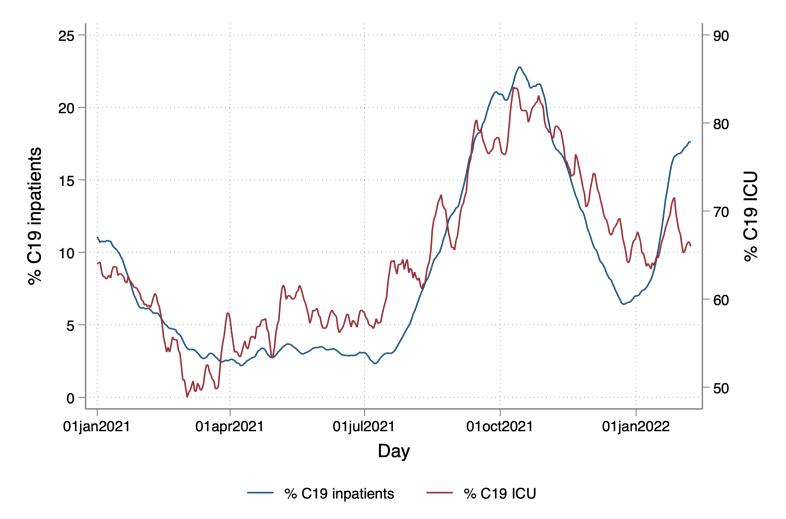


COVID in Montana: per capita



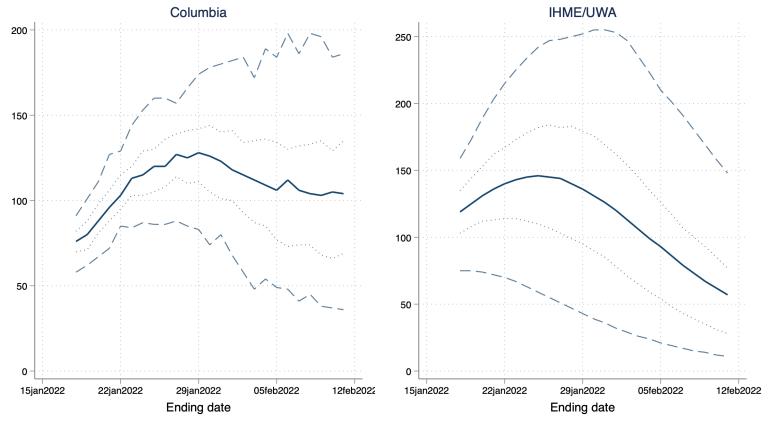


COVID in Montana: Hospitalization & ICU





COVID in Montana: Forecast hospitalization



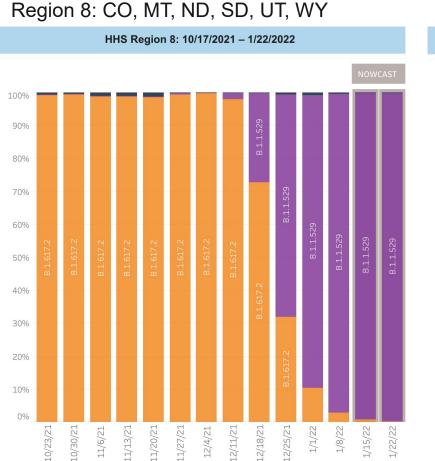
Forecast hospitalizations

Estimate — 2.5% ci 25% ci





CDC: Omicron (purple) and Delta (orange): percent of total



Region 1: New England

United States: 10/17/2021 - 1/22/2022

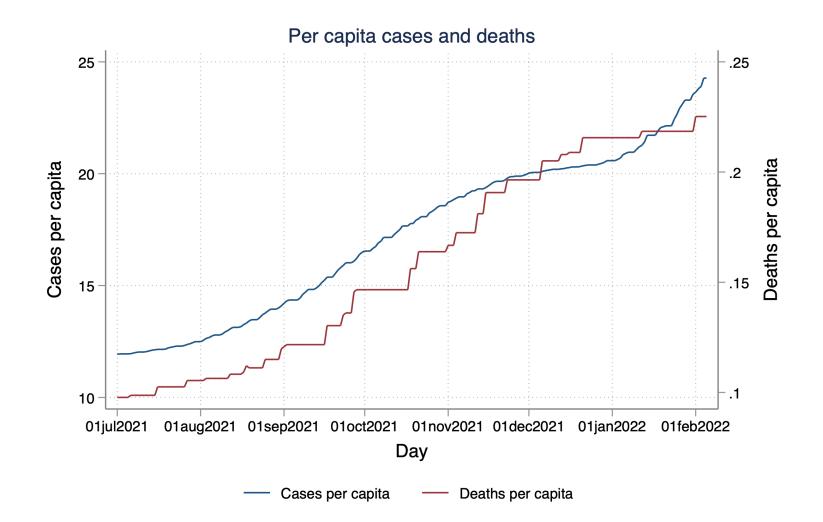
100% 90% 80% 60% 40% 30% 20% 10% 0% 10/23/21 10/30/21 11/6/21 11/13/21 11/20/21 11/27/21 12/4/21 -2/11/21 L2/18/21 12/25/21 1/1/22 1/8/22 1/15/22 1/22/22

Cases: Omicron = $5 \times \Delta$



BUREAU OF BUSINESS AND ECONOMIC RESEARCH UNIVERSITY OF MONTANA Hospitalizations: Omicron = $1.8 \times$

Flathead County







Repercussions of COVID

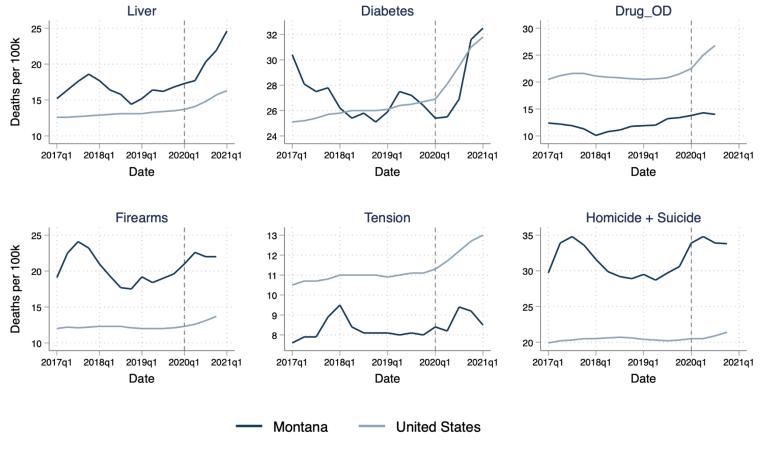
- Mental health declining: anxiety, depression, PTSD
- Alcohol and drug use on the rise
- Homicide/Suicide/Violence
- Fewer hospital visits for non-COVID medical needs
- Long (COVID) term effects: lasting impact on healthcare system and economy – no such thing a mild case (25-50%)
 - Organ damage
 - Lung, artery and blood vessel
 - Fatigue/Mental acuity

-????





Secondary impacts in MT



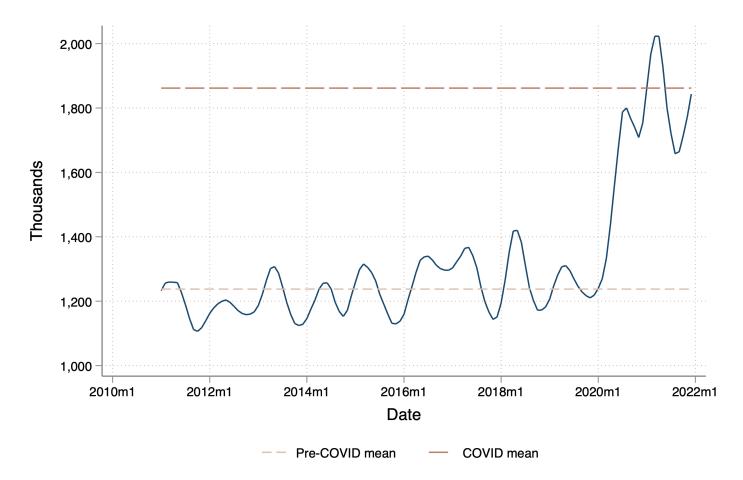
Causes of Death

(Source CDC. Horizontal line: beginning of Covid)





Work absences: short and long term economic consequences



Dashed lines are averages for pre and with C19: affected about 6% labor force overall

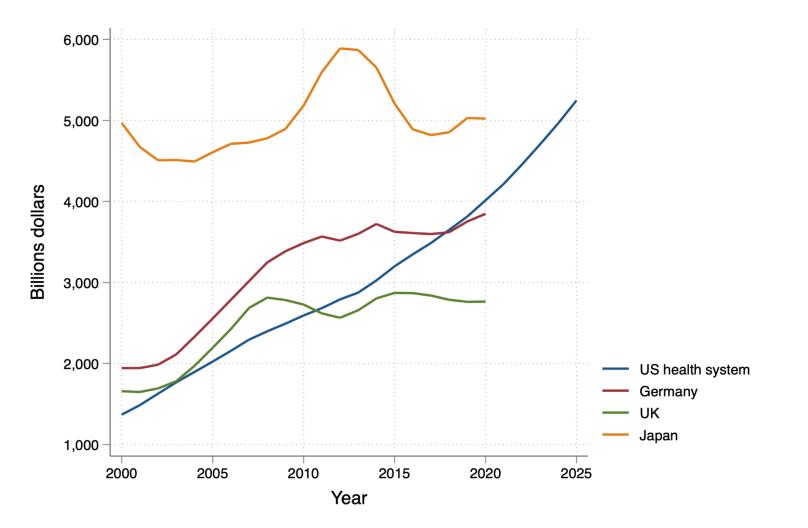


Labor force participation rate: percent difference from Feb 2021





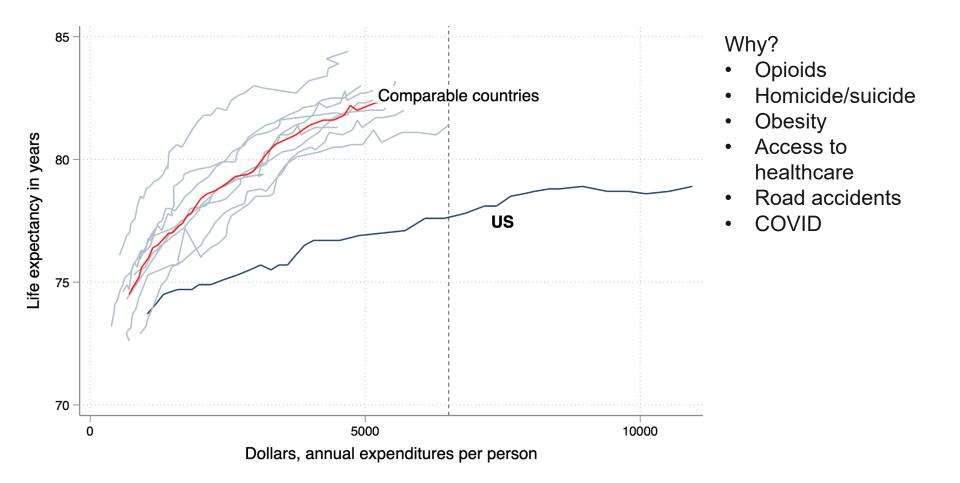
"A-Medic-a" is growing: in 2021 4th largest global economy







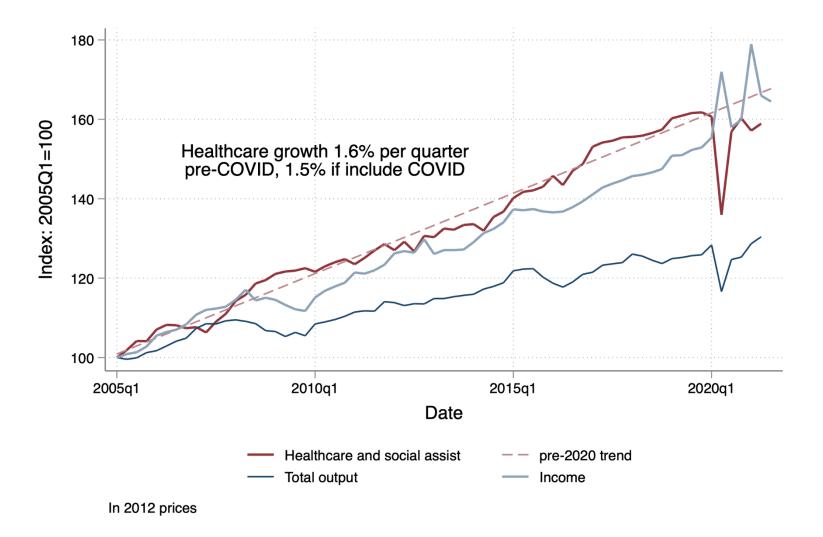
US Expenditure and Life Expectancy







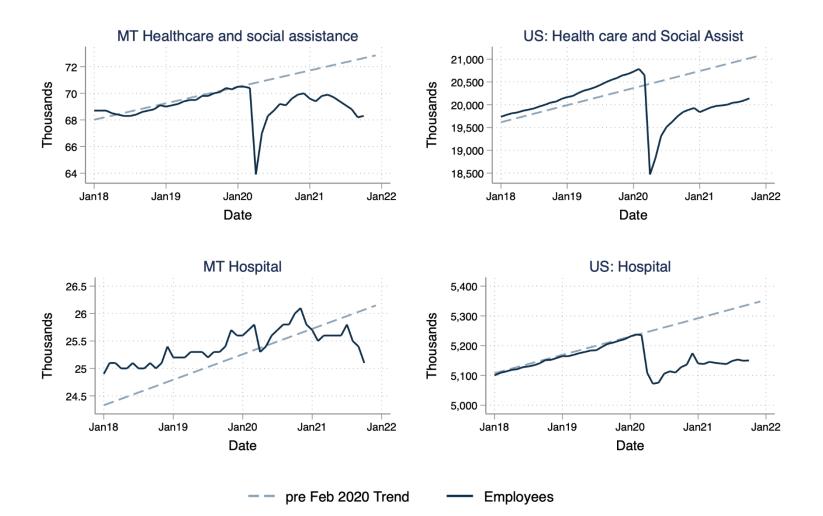
MT: Health Care, Real GSP, Population





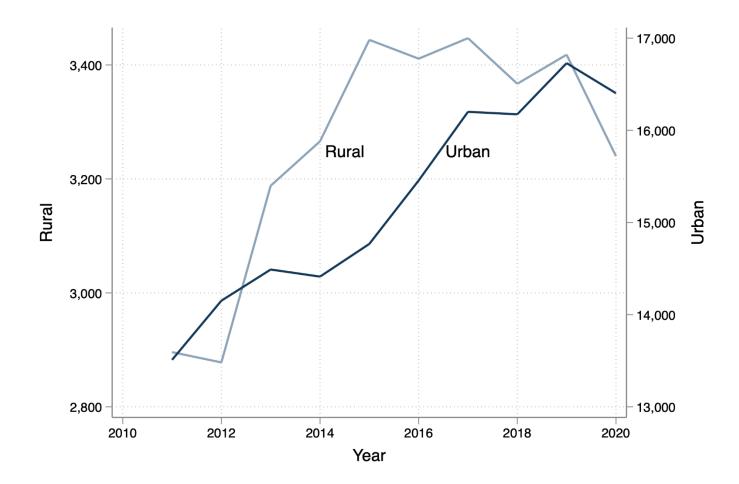


Employment in Montana vs US





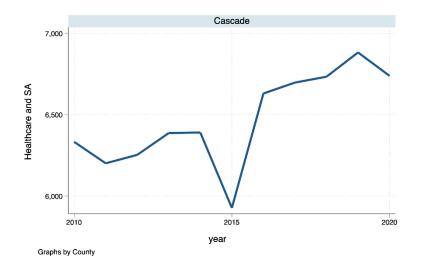
Montana: urban vs rural healthcare employment

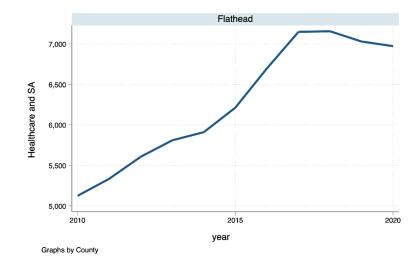


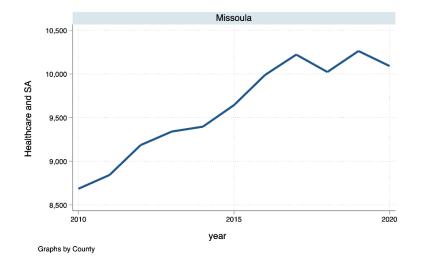


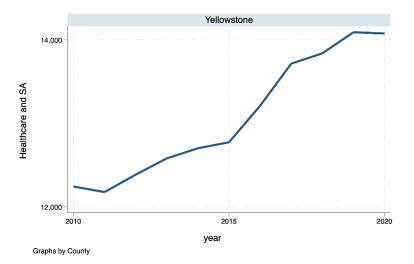


Employment: Four largest hospital counties





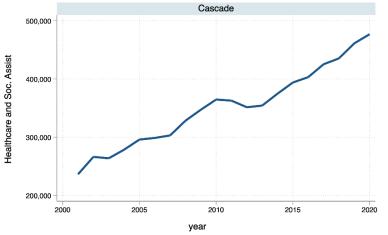




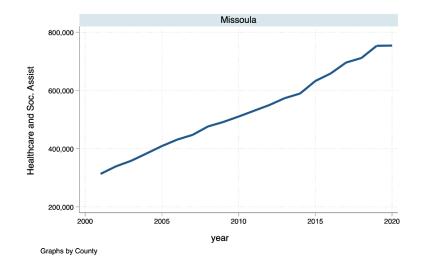


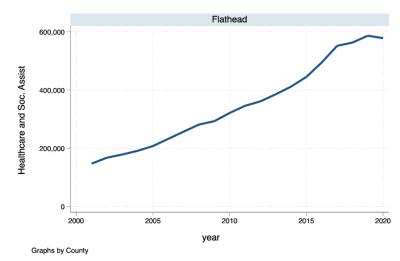


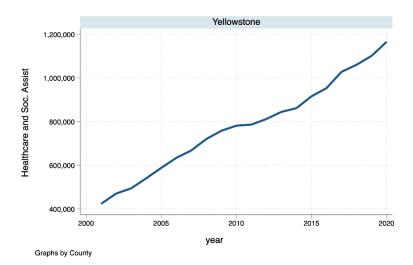
Income: Four largest hospital counties (thousands \$s)



Graphs by County



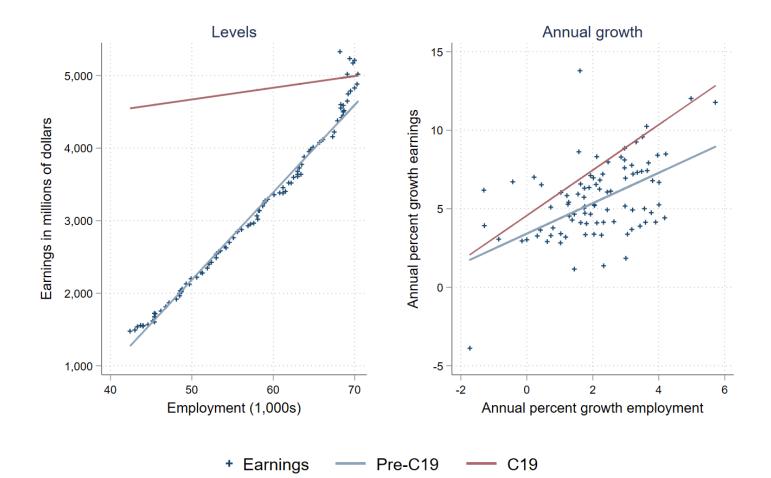








Montana healthcare and social assistance: Earnings and employment



BUREAU OF BUSINESS AND ECONOMIC RESEARCH UNIVERSITY OF MONTANA



KFF: Unvaccinated cost to US healthcare system

Preventable COVID-related hospitalization costs for unvaccinated people in the U.S., June-August 2021

	June 2021	July 2021	August 2021	Total
New hospital admissions of adult patients with confirmed COVID-19	60,000	125,000	345,000	530,000
Estimated share of adults hospitalized with COVID-19 who were unvaccinated	86%	86%	86%	86%
Estimated number of unvaccinated adults hospitalized for COVID-19	51,000	108,000	297,000	456,000
Estimated share of hospitalizations primarily for COVID-19	75%	75%	75%	75%
Estimated number of unvaccinated adults hospitalized primarily for COVID-19	39,000	81,000	222,000	342,000
Estimated share of unvaccinated hospitalizations for COVID-19 that were preventable	84%	84%	84%	84%
Estimated number of preventable COVID-19 hospitalizations	32,000	68,000	187,000	287,000
Approximate cost per COVID-related hospital admission	\$20,000	\$20,000	\$20,000	\$20,000
Estimated preventable cost for unvaccinated COVID-related adult hospitalizations	\$0.6 Billion	\$1.4 Billion	\$3.7 Billion	\$5.7 Billion

Estimated cost to healthcare system between June-August: \$5.7 billion

Note: Numbers may not sum due to rounding.

Source: KFF analysis of CDC, CMS, and HHS Protect data

Peterson-KFF Health System Tracker



Direct healthcare costs to Montana

• July-November, 42,000 Montanans hospitalized for COVID-19

Adult admissions with confirmed COVID-19	42,000
Estimated number of unvaccinated adults	36,120
Estimated number of unvaccinated hospitalizations primarily for COVID	27,090
Estimated number of preventable hospitalizations	22,756
Average cost per COVID related hospitalization (national average)	\$20,000
Estimated cost of unvaccinated hospitalizations	\$35 million

Adjusted for length of stay





Thank You

robert.sonora@mso.umt.edu www.bber.umt.edu

