The Economic Outlook for Flathead County

Patrick M. Barkey, Director Bureau of Business and Economic Research University of Montana



Flathead County Profile

Indicator	Value	State Rank
Total Population, 2020	104,357	4
Percent change since 2010	14.8%	5
Median age	42.2	37
Percent Aged 65 or Older	12.2%	
Percent with Bachelors Degree or Higher (Age 25+)	31.0%	10
Percent without Health Insurance Coverage, 2018	9.8%	42

Source: U.S. Census Bureau

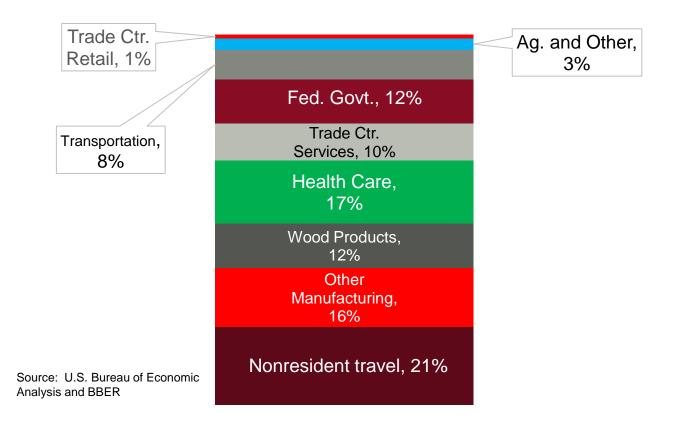
Flathead County Profile

Ir	ndicator	Value	State Rank
Earnings per Job, 2020		\$48,310	29
	Construction	\$51,677	23
	Manufacturing	\$61,060	6
	Retail Trade	\$37,331	12
	Mining	\$39,598	18
	Information	\$63,386	9

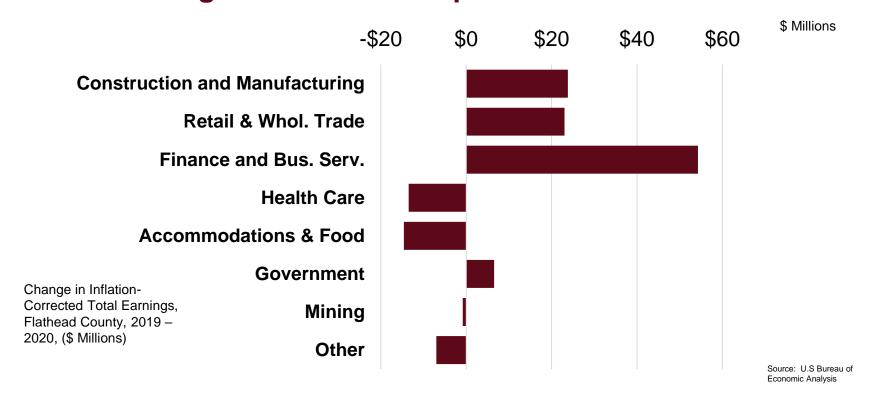
Source: U.S. Bureau of Economic Analysis

Drivers of Economic Activity

Percent Share of Income in Basic Industries, Flathead County



Housing and Finance Propelled Growth in 2020



Wages and Employment, Flathead County, 2018Q1 - 2021Q2

Seasonally Adjusted Index, 2018Q1 = 100

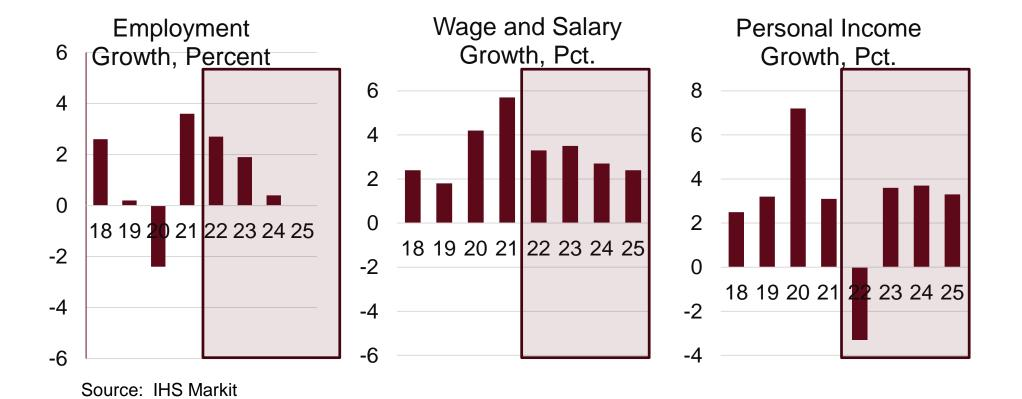


Source: U.S. Bureau of Labor Statistics, Quarterly Census of Employment and Wages



Flathead County's Recession Experience

Employment, Wages and Salary and Income Growth, Actual and Forecast, Percent

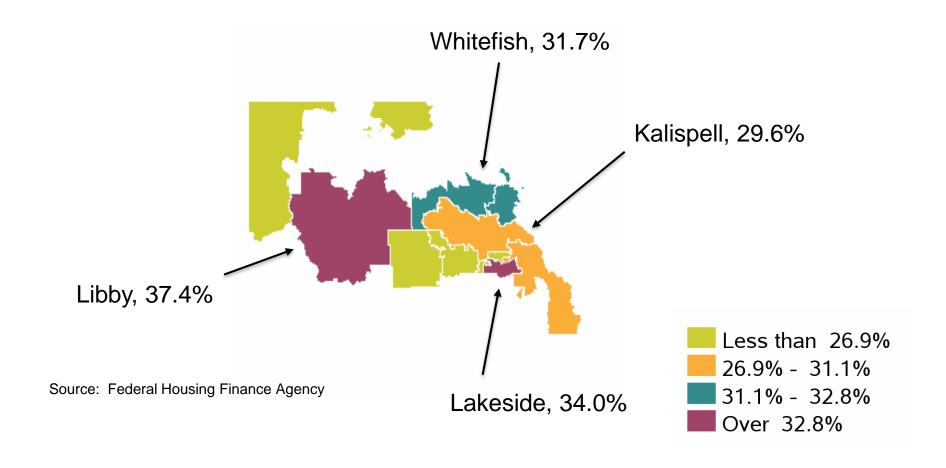


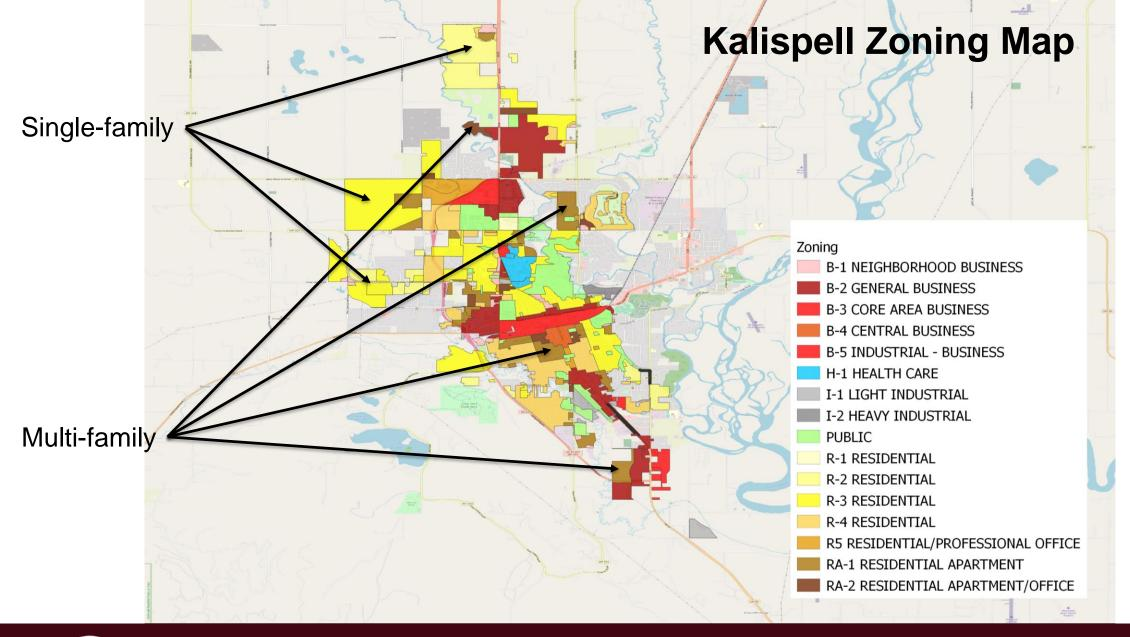
Housing Prices Surged in 2021

Flathead County Market Statistics for Single Family Homes



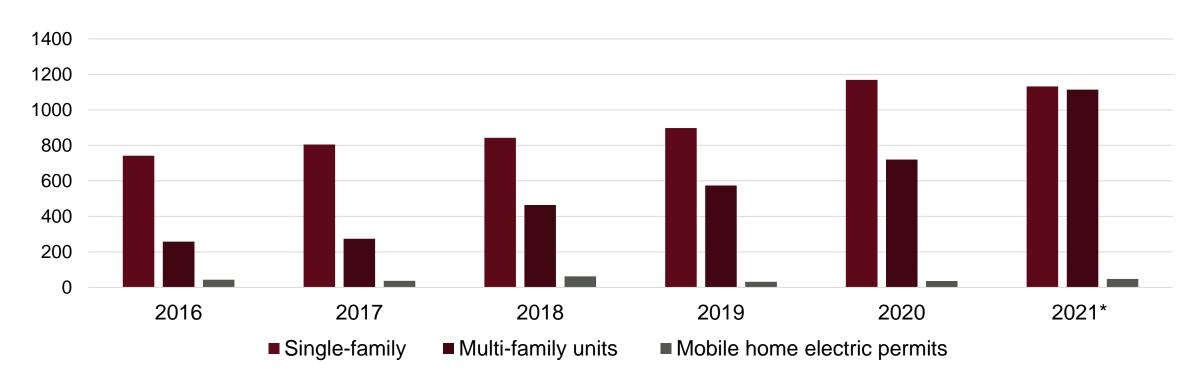
Housing Price Growth, 2016-2020





Building Was Strong in 2021

Housing Starts, Flathead County

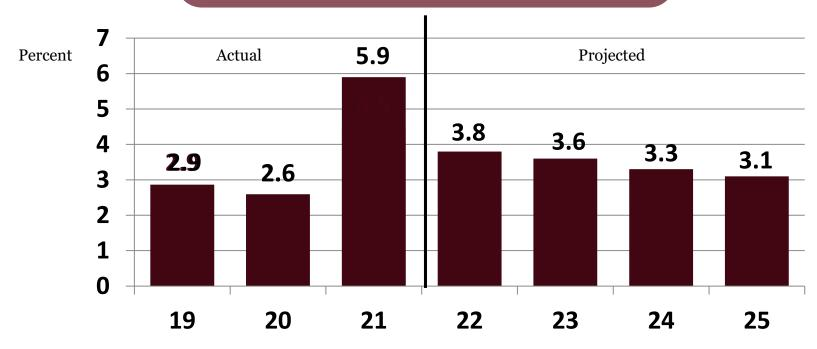


*2021 data include starts through November only

Source: U.S. Census Bureau and Montana Dept. of Labor and Industry



Growth in Nonfarm Earnings, Flathead County, 2019-2025



Source: BBER and U.S. Bureau of Economic Analysis