The State and National Economic Outlook

Patrick M. Barkey, Director
Bureau of Business and Economic Research
University of Montana



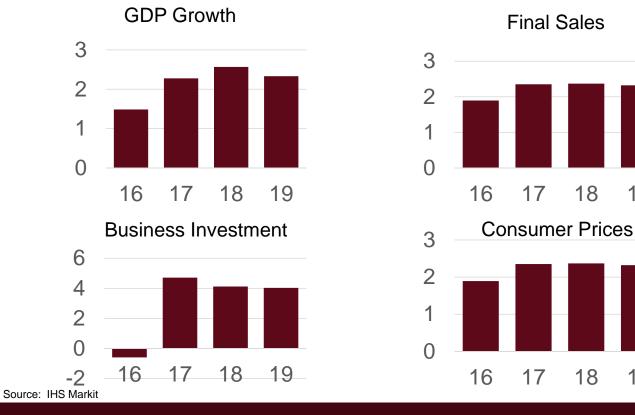
The U.S. Economy Quietly Improving

- Chaos in Washington not echoed on Wall Street
- Strong growth in second half of 2017
- Encouraging signs for business investment, wages
- Interest rates and inflation remain low
- Global growth has improved significantly



Upbeat News for the U.S. Economy

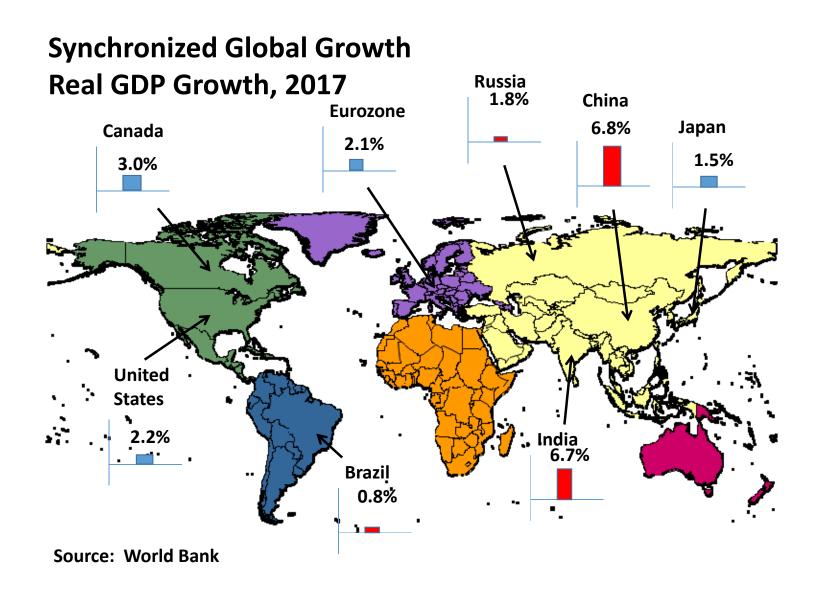
Percent Growth, Actual and Predicted





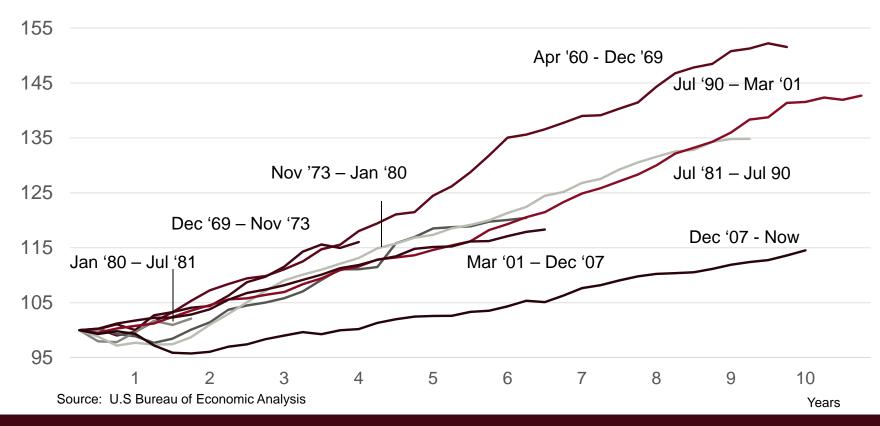
19

19



Growth Much Slower Than Past Cycles

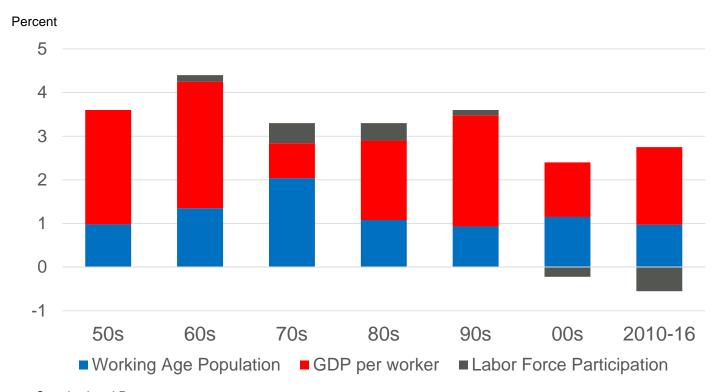
Real GDP Index





The Cost of Lost Labor Force Participation

Contribution to Real GDP Growth, by Decade

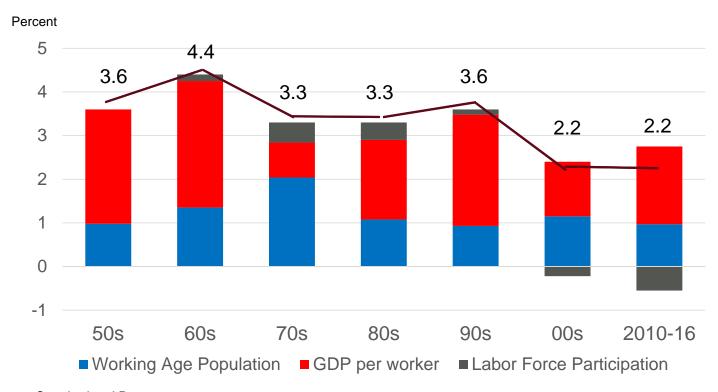


Source: Standard and Poor



The Cost of Lost Labor Force Participation

Contribution to Real GDP Growth, by Decade



Source: Standard and Poor



U.S. Crude Oil Production Rising Again

U.S. Monthly Crude Oil Production, Thousand bbl.



Source: U.S. Energy Information Administration



No Sign of New Production in Montana

Montana Monthly Crude Oil Production, Thousand bbl.

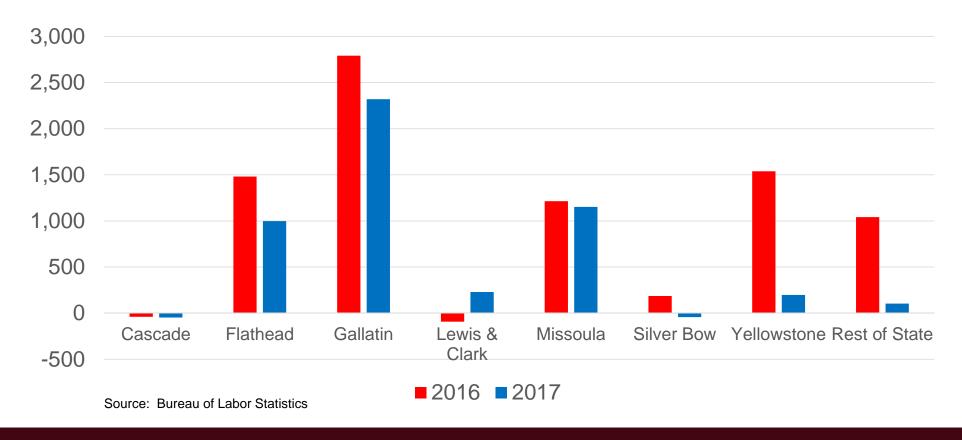


Source: U.S. Energy Information Administration



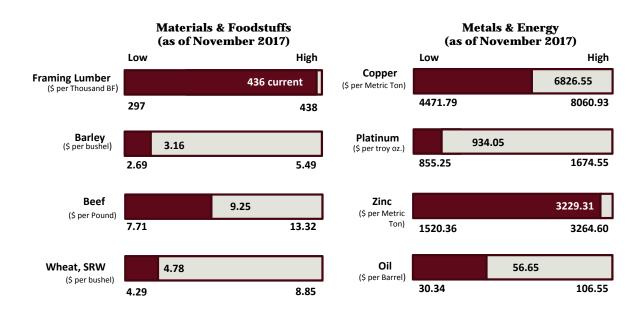
Job Growth Continued Into 2017

Growth in Jobs, FY2016 and FY2017



Mixed Story for Most Important Commodities

Select Commodity Prices November 2017 vs. 5-Year High and Low



Source: World Bank, USDA, Random Lengths



Montana General Fund Revenue Collections, FY15-FY17, \$ Millions

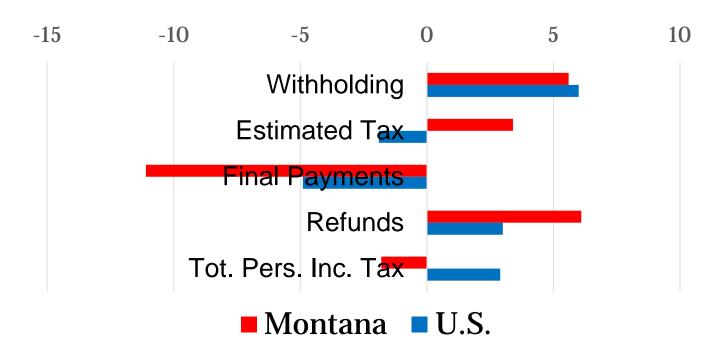
	Fiscal Year			FY2016/FY2017		
	<u>2015</u>	<u>2016</u>	<u>2017</u>	Change Pct. Change		<u>ge</u>
Individual Income Tax	1180.5	1181.0	1178.0	-3.1	-0.3%	4
Estimated Payments	271.2	278.5	271.3	-7.3	-2.6%	
Refunds	-256.1	-275.3	-289.1	-13.8	5.0%	
Withholding	875.2	900.5	940.9	40.4	4.5%	
Property Tax	258.0	275.0	272.3	-2.7	-1.0%	
Corporation Tax	168.0	119.0	125.0	6.0	5.1%	
Oil and Gas Prod. Tax	187.8	95.5	98.1	2.6	2.7%	
Coal Severance Tax	61.8	54.5	55.4	0.8	1.5%	
General Fund Revenues	2169.1	2110.4	2134.7	24.3	1.1%	

Source: Montana Department of Revenue



Spring Was Cruel to the Montana Treasury

Percent Change Jan-May 2017 vs. Jan-May 2016

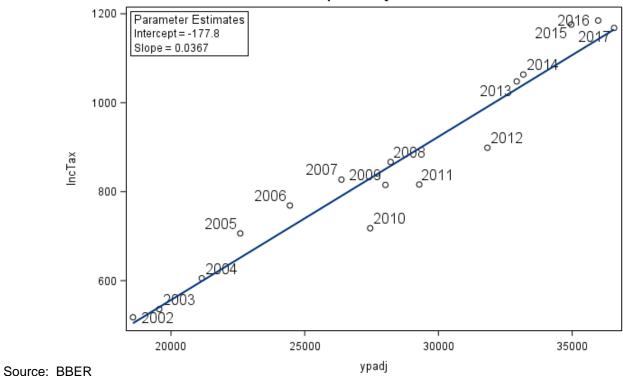


Source: Rockefeller Institute



Relationship Between Tax Receipts and Personal Income Far From Perfect

Income Tax Receipts vs Adjusted Personal Income

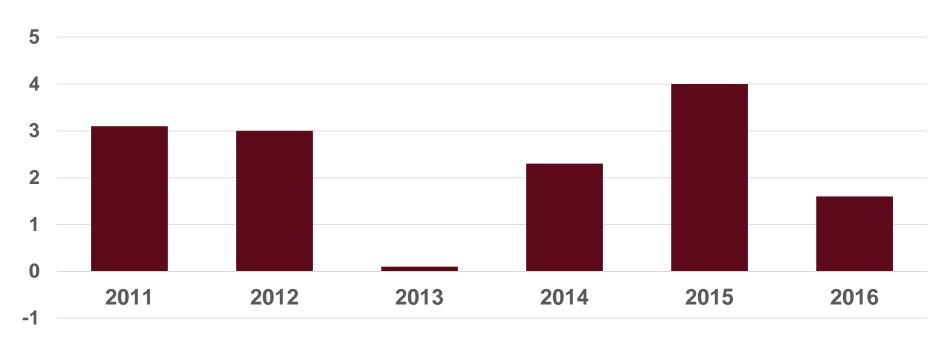




Nonfarm Earnings Slowed Significantly

Percent Growth, Inflation-Corrected Nonfarm Earnings, Montana





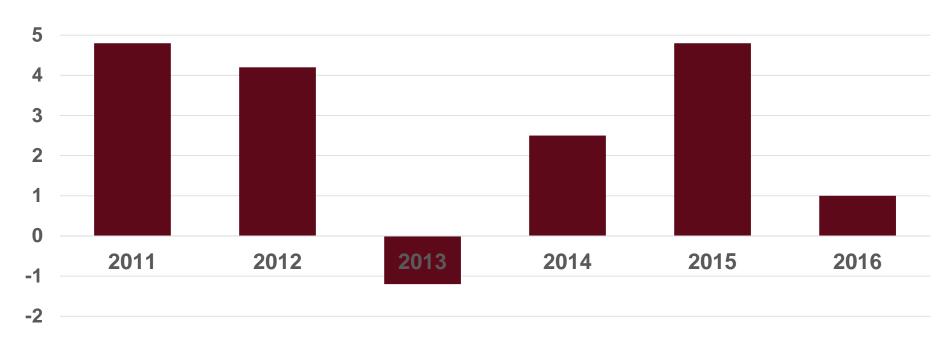
Source: Bureau of Economic Analysis



Slowdown in Personal Income Even More Pronounced

Percent Growth, Inflation-Corrected Personal Income, Montana

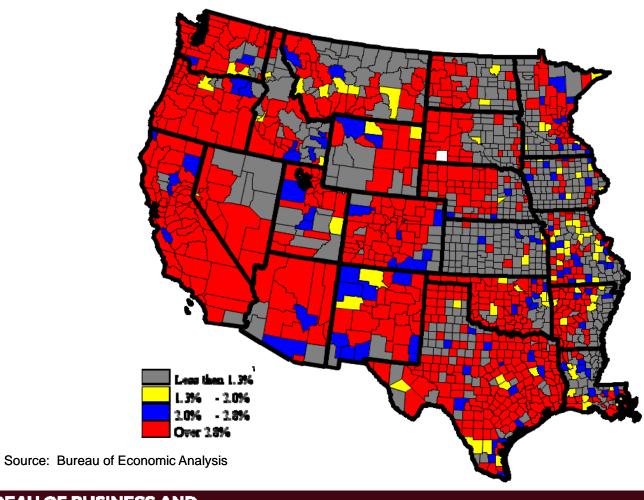




Source: Bureau of Economic Analysis

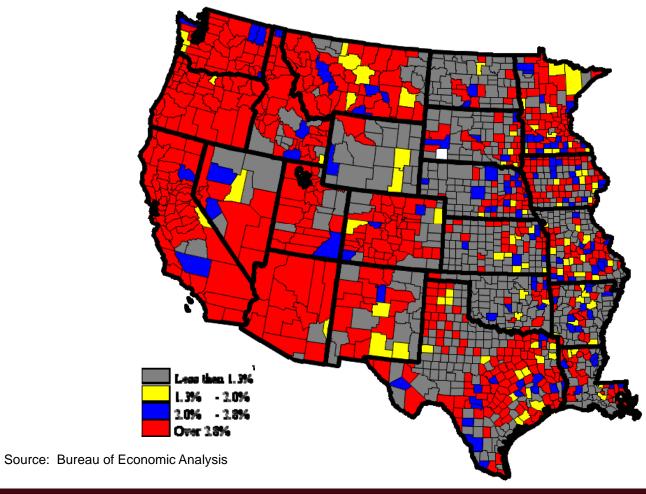


Percent Growth in Personal Income 2014

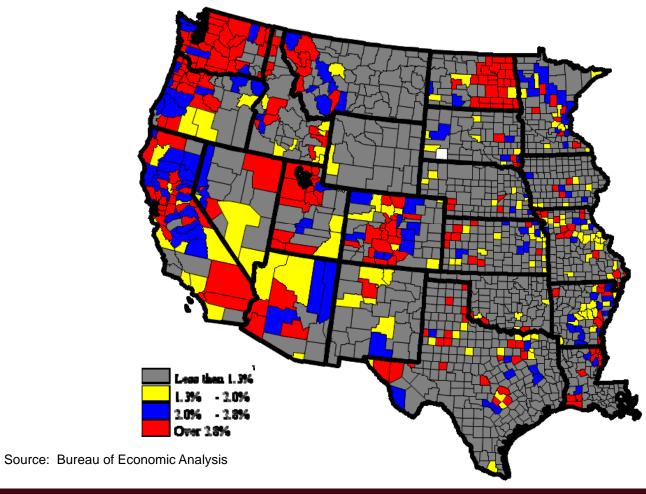




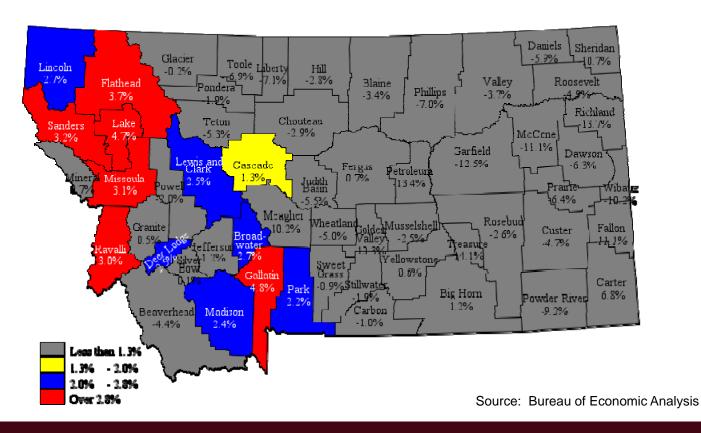
Percent Growth in Personal Income 2015



Percent Growth in Personal Income 2016



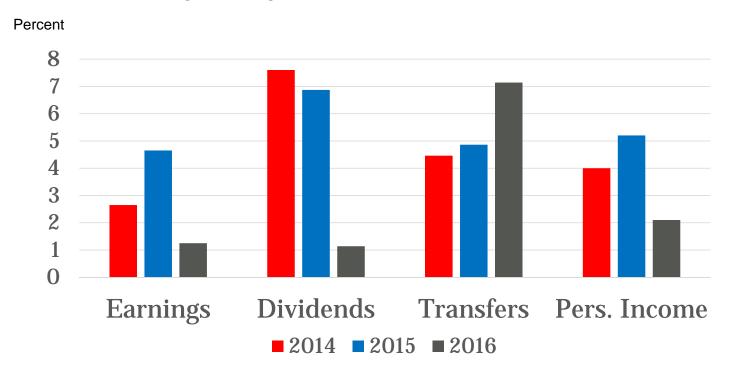
Personal Income Growth in 2016





Taxable Sources of Income Were Weak in 2016

Percentage Change in Montana Personal Income, 2014-16

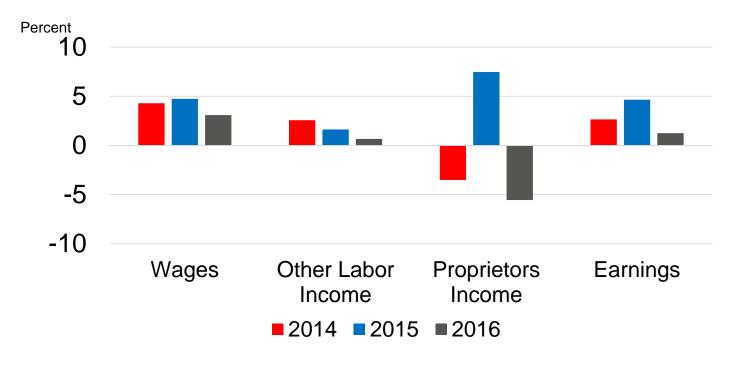


Source: U.S. Bureau of Economic Analysis



Business Proprietor Income Declined

Percentage Change in Montana Earnings, 2014-16

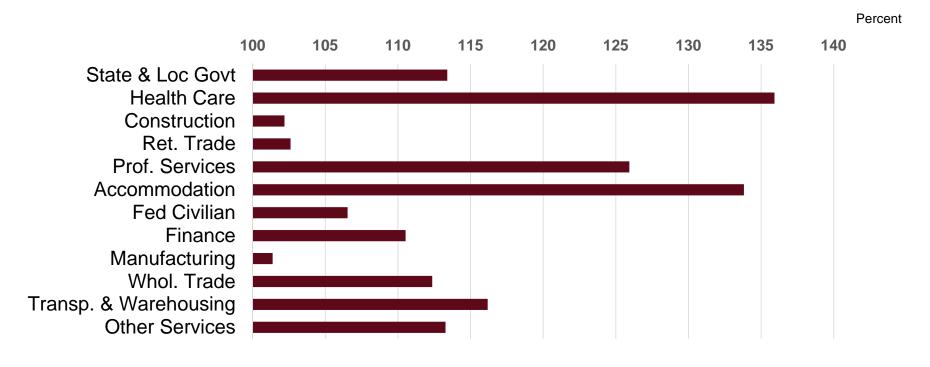


Source: U.S. Bureau of Economic Analysis



What Has Grown Since 2007

Inflation Corrected Earnings in 2016 as Percent of 2007

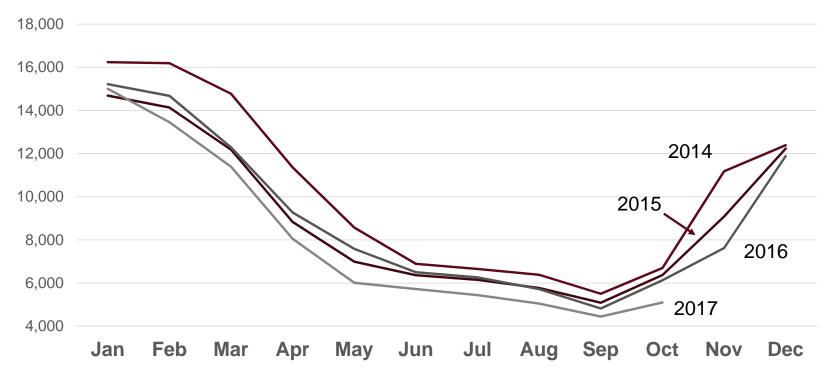


Source: U.S. Bureau of Economic Analysis



Montana Labor Market Still Tightening

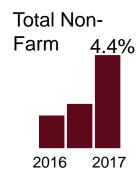
Unemployment Insurance Claims, 2014-17

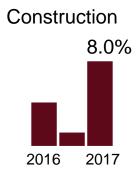


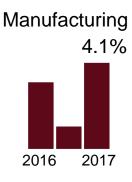
Source: Montana Department of Labor and Industry

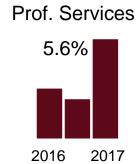


Percent Growth in Wage and Salary Disbursements by Industry

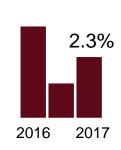










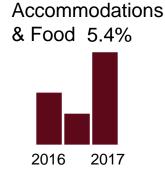


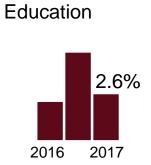
Retail Trade

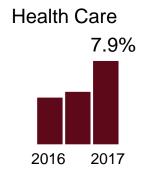
Source: Bureau of Labor Statistics, Quarterly Census of Employment and Wages

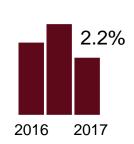
Percent Growth in Wage and Salary Disbursements by Industry











Public Admin.

Source: Bureau of Labor Statistics, Quarterly Census of Employment and Wages

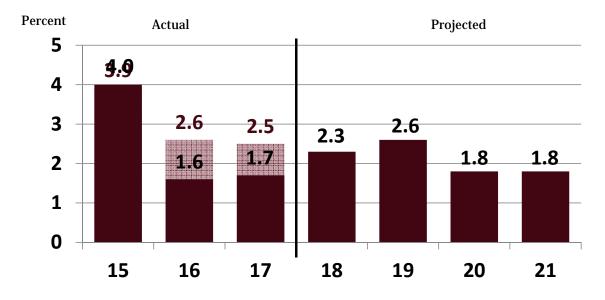


Montana's Key Industries

- Agriculture producers battered by prices, drought
- Wood products companies encouraged by prices, salvage sales
- Tech expansion, construction healthy in western Montana
- Uncertainties in DC weigh on land use, health care
- Labor shortages impacting construction
- Real estate, financial institutions performing well



Growth in Nonfarm Earnings, Montana, 2015-2021



Source: BBER and U.S. Bureau of Economic Analysis



Questions?

