The Outlook for Silver Bow County and Southwestern Montana

Patrick M. Barkey, Director Bureau of Business and Economic Research University of Montana



BUREAU OF BUSINESS AND ECONOMIC RESEARCH UNIVERSITY OF MONTANA

What is *your* economic outlook?


- 1. Go to pollev.com/bber297 to respond
- or,
- 2. Text BBER297 to 22333 once to join Then text A, B, or C to vote





UNIVERSITY OF MONTANA

In terms of sales, what kind of year did your business or organization have last year?



II Everywhere



Again in terms of sales, what kind of year do you expect for your business or

organization this year?

Better than 2017 About the same as 2017 Worse than 2017

II Everywhere

Silver Bow County Profile

Indicator		Value	State Rank
Total Population, 2016		34,553	8
Percen	t change since 2010	1.0%	33
Mediar	age	40.7	42
Percen	t Aged 65 or Older	17.1%	
	t with Bachelors or Higher (Age 25+)	25.9%	14
	t without Health nce Coverage, 2015	12.5%	47

Source: U.S. Census Bureau



BUREAU OF BUSINESS AND ECONOMIC RESEARCH UNIVERSITY OF MONTANA

Silver Bow County Profile

lr	ndicator	Value	State Rank
Earnings per Job, 2016		\$52,912	2
	Mining	\$279,392	1
	Construction	\$45,244	26
	Manufacturing	\$61,243	3
	Retail Trade	\$49,945	3
	Information	\$42,429	18

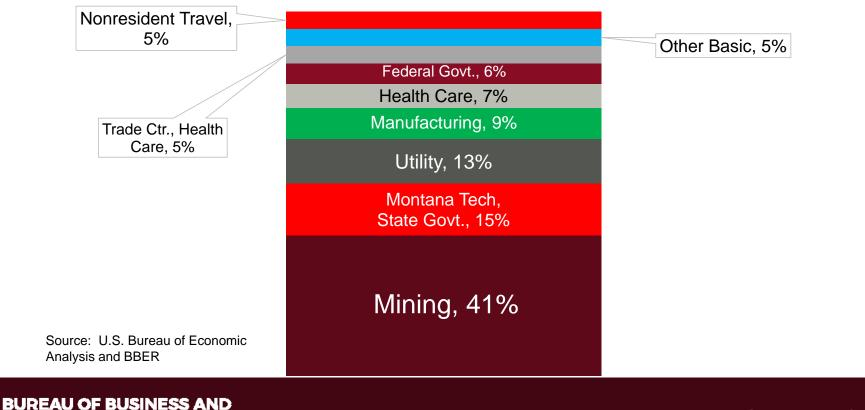
Source: U.S. Bureau of Economic Analysis



BUREAU OF BUSINESS AND ECONOMIC RESEARCH UNIVERSITY OF MONTANA

Drivers of Economic Activity

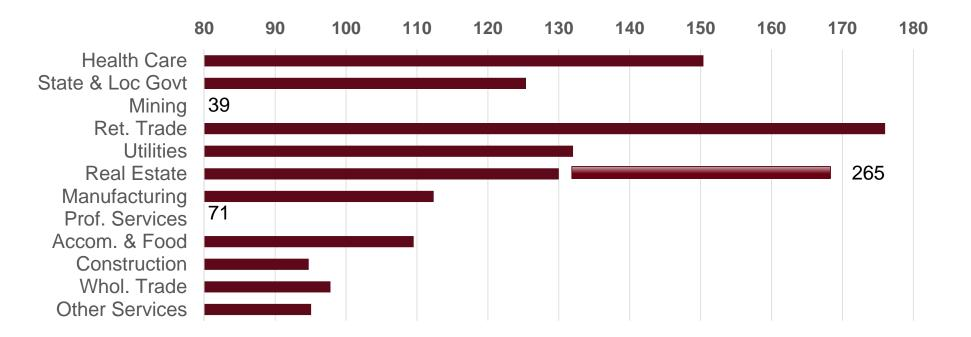
Percent Share of Income in Basic Industries, Silver Bow County





What Has Grown Since 2007

Inflation Corrected Earnings in 2016 as Percent of 2007



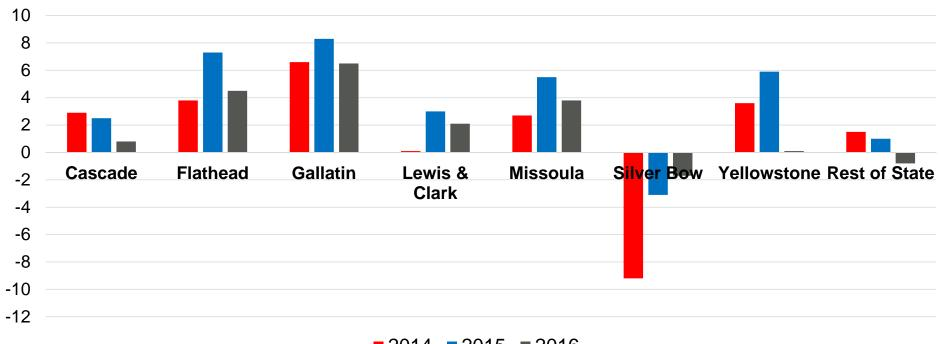
Source: U.S. Bureau of Economic Analysis



BUREAU OF BUSINESS AND ECONOMIC RESEARCH UNIVERSITY OF MONTANA

Growth Slowdown in 2016 Widespread

Percent Growth in Real Nonfarm Earnings, 2014-16



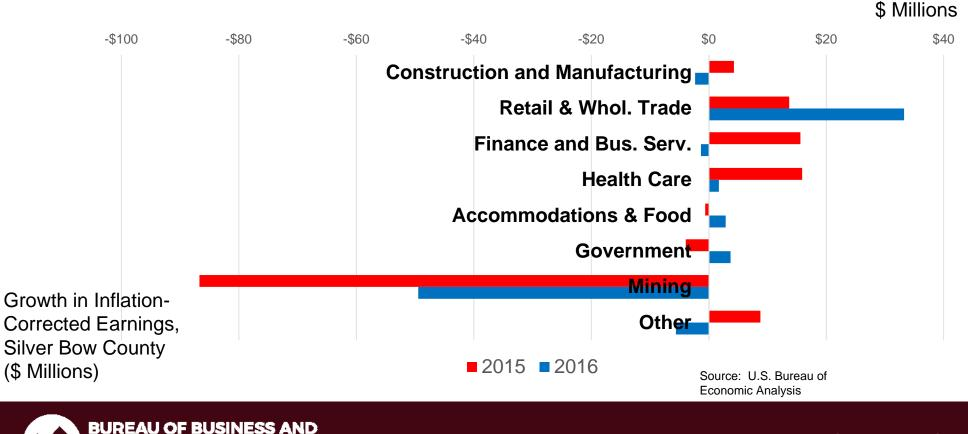
2014 2015 2016

Source: U.S. Bureau of Economic Analysis



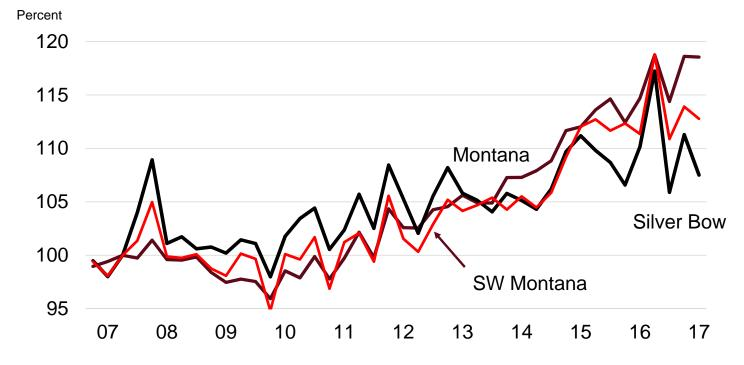
Percent

Mining Setbacks Overshadow Gains Elsewhere



Recent Wage Growth Has Been Weak

Inflation-Corrected Covered Wages, Index 2007=100

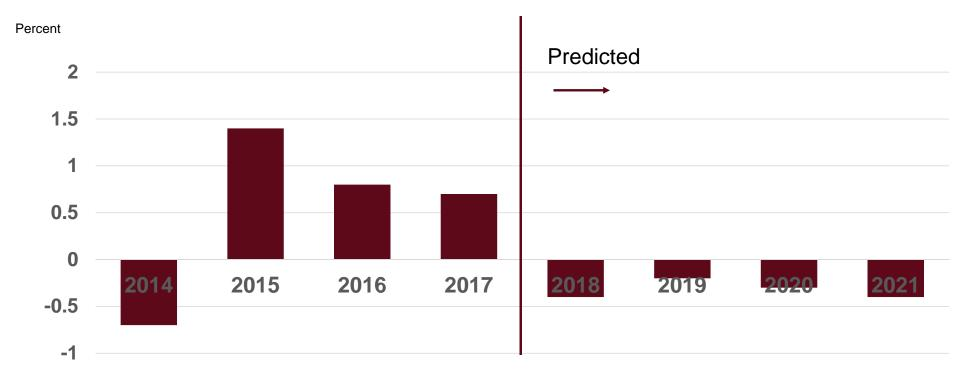


Seasonally adjusted by BBER Source: U.S. Bureau of Labor Statistics, Quarterly Census of Employment and Wages



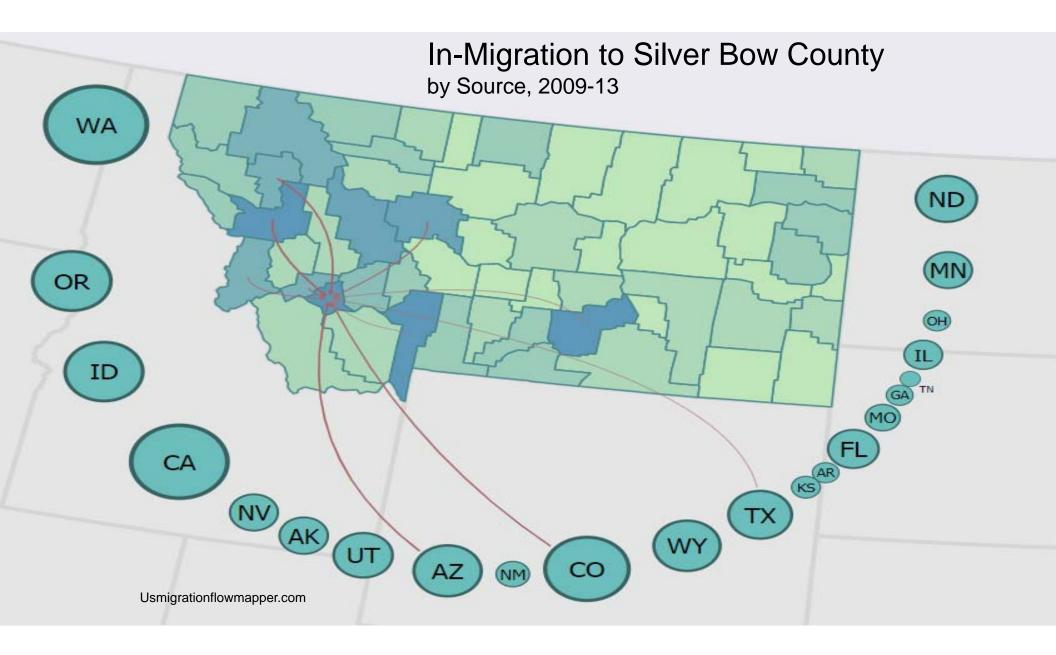
Job Growth Forecast is Pessimistic

Employment Growth, Silver Bow County 2014-21



Source: IHS Markit





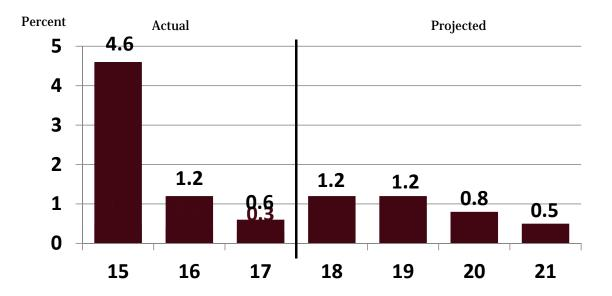
Looking Ahead to 2018

- Worst of the commodity price bust appears to be over
- Employment is up by 50 percent since the low point of the early 1990s
- Recent success in visitor spending registering in the data
- Weaknesses in health care, construction stand out
- Continued slow growth is expected



BUREAU OF BUSINESS AND ECONOMIC RESEARCH UNIVERSITY OF MONTANA

Growth in Nonfarm Earnings, Southwestern Montana, 2015-2021




Source: BBER and U.S. Bureau of Economic Analysis





UNIVERSITY OF MONTANA

In terms of sales, what kind of year did your business or organization have last year?



II Everywhere



Again in terms of sales, what kind of year do you expect for your business or

organization this year?

Better than 2017 About the same as 2017 Worse than 2017

II Everywhere

Questions?



BUREAU OF BUSINESS AND ECONOMIC RESEARCH UNIVERSITY OF MONTANA