The Outlook for Flathead County

Patrick M. Barkey, Director Bureau of Business and Economic Research University of Montana



BUREAU OF BUSINESS AND ECONOMIC RESEARCH UNIVERSITY OF MONTANA

What is *your* economic outlook?


- 1. Go to pollev.com/bber297 to respond
- or,
- 2. Text BBER297 to 22333 once to join Then text A, B, or C to vote





UNIVERSITY OF MONTANA

In terms of sales, what kind of year did your business or organization have last year?



II Everywhere

Start the presentation to see live content. Still no live content? Install the app or get help at PollEv.com/app



Again in terms of sales, what kind of year do you expect for your business or

organization this year?

Better than 2017 About the same as 2017 Worse than 2017

II Everywhere

Start the presentation to see live content. Still no live content? Install the app or get help at PollEv.com/app

Flathead County Profile

Indicator		Value	State Rank
Total Population, 2016		98,082	4
Per	cent change since 2010	7.9%	7
Med	dian age	42.1	36
Per	cent Aged 65 or Older	17.0%	
	cent with Bachelors gree or Higher (Age 25+)	28.9%	12
	cent without Health Jrance Coverage, 2015	13.5%	43

Source: U.S. Census Bureau



Flathead County Profile

lr	ndicator	Value	State Rank
Earnings per Job, 2016		\$41,352	18
	Mining	\$27,385	21
	Construction	\$52,786	16
	Manufacturing	\$54,874	5
	Retail Trade	\$29,905	20
	Information	\$39,301	22

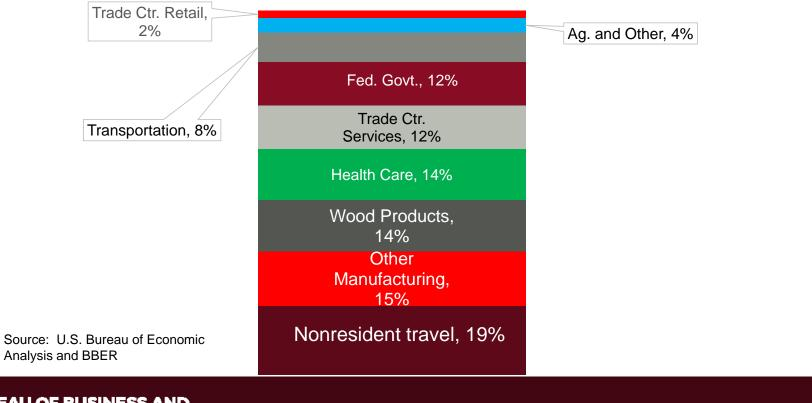
Source: U.S. Bureau of Economic Analysis



BUREAU OF BUSINESS AND ECONOMIC RESEARCH UNIVERSITY OF MONTANA

Drivers of Economic Activity

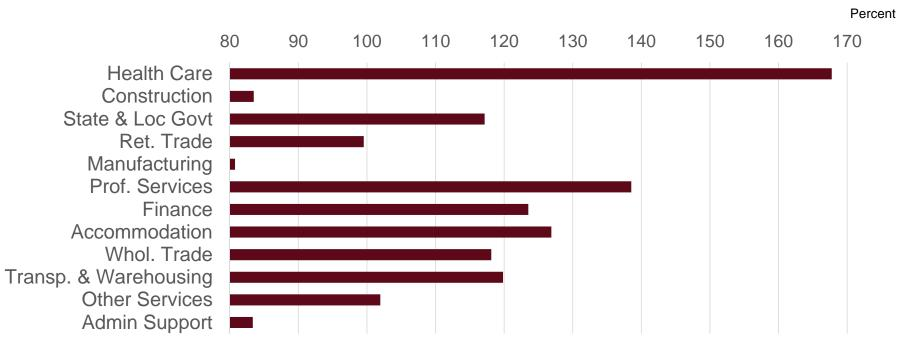
Percent Share of Income in Basic Industries, Flathead County



BUREAU OF BUSINESS AND ECONOMIC RESEARCH UNIVERSITY OF MONTANA

What Has Grown Since 2007

Inflation Corrected Earnings in 2016 as Percent of 2007, Flathead County

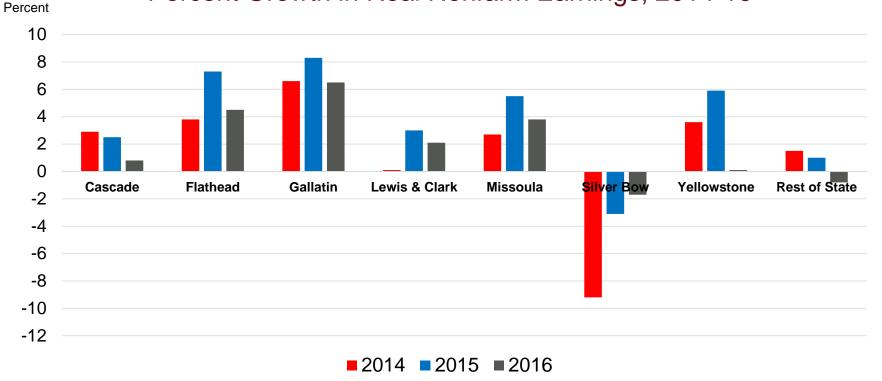


Source: U.S. Bureau of Economic Analysis



Growth Slowdown in 2016 Widespread

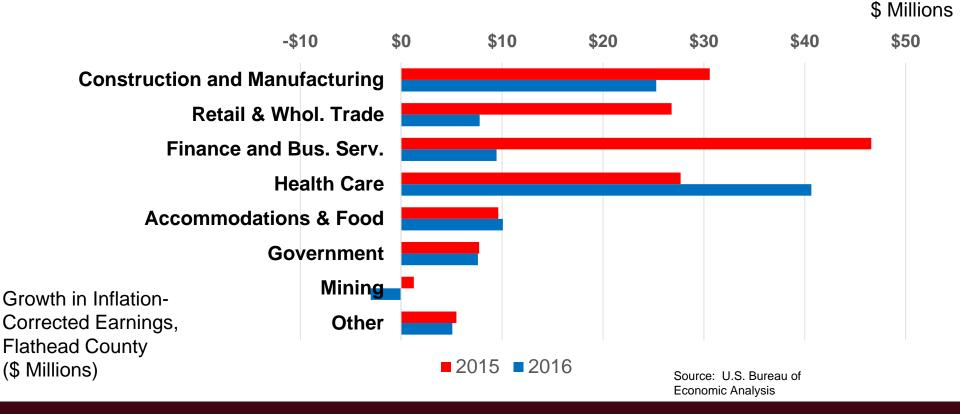
Percent Growth in Real Nonfarm Earnings, 2014-16



Source: U.S. Bureau of Economic Analysis



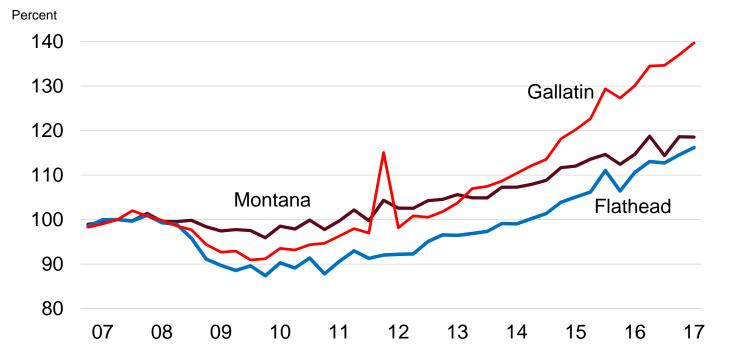
Health Care Expanded Significantly in 2016





Strong Wage Growth Continued in 2017

Inflation-Corrected Covered Wages, Index 2007=100

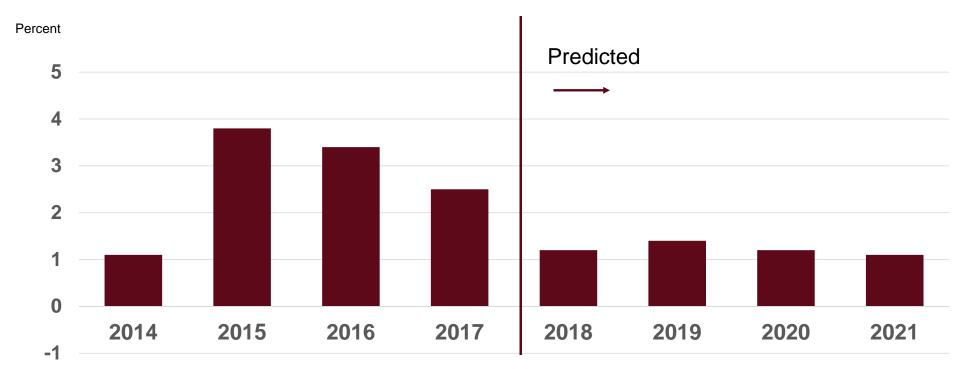


Seasonally adjusted by BBER Source: U.S. Bureau of Labor Statistics, Quarterly Census of Employment and Wages



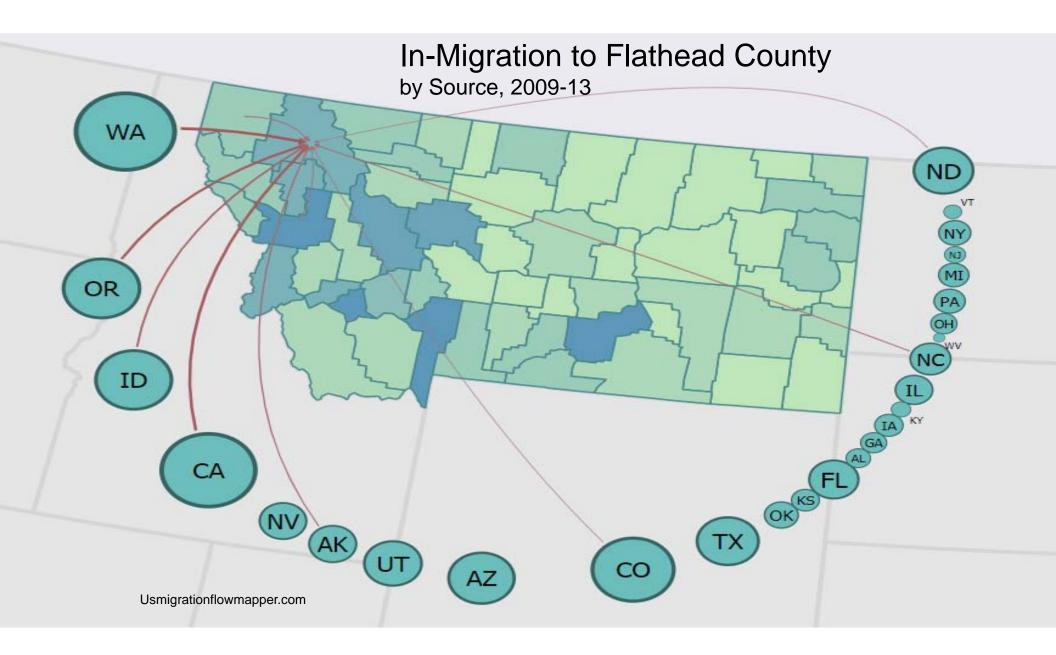
Outlook for Job Growth is Measured

Employment Growth, Flathead County 2014-21



Source: IHS Markit





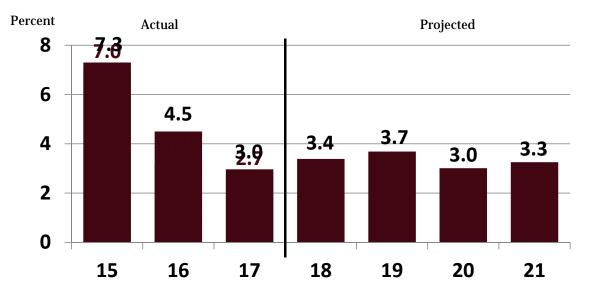
Looking Ahead to 2018

- Health care expansion fastest in state
- 2017 was a good year for construction
- Glacier Park visitation, visitor spending on strong trajectory
- Manufacturing, tech development not as strong as some other parts of the state
- Favorable conditions for continued strong growth



BUREAU OF BUSINESS AND ECONOMIC RESEARCH UNIVERSITY OF MONTANA

Growth in Nonfarm Earnings, Flathead County, 2015-2021



Source: BBER and U.S. Bureau of Economic Analysis





Again in terms of sales, what kind of year do you expect for your business or

organization this year?

Better than 2017 About the same as 2017 Worse than 2017

II Everywhere

Start the presentation to see live content. Still no live content? Install the app or get help at PollEv.com/app

Questions?



BUREAU OF BUSINESS AND ECONOMIC RESEARCH UNIVERSITY OF MONTANA