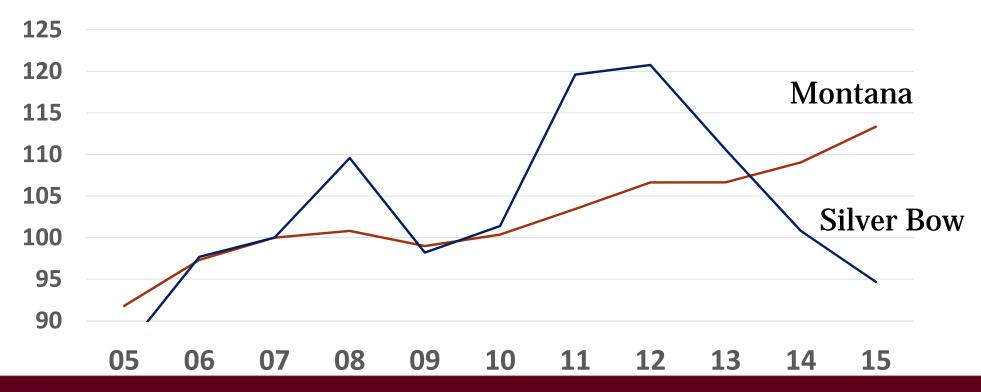


## Real Non-Farm Earnings, Silver Bow County vs. Montana Index, 2007 = 100

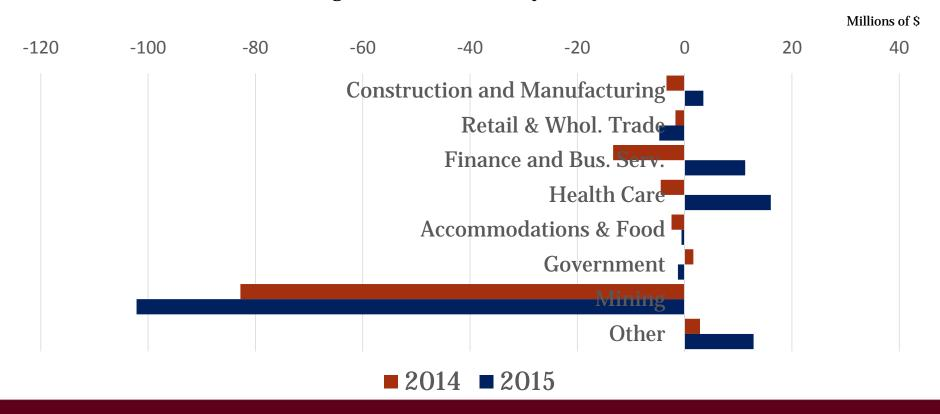




Source: U.S. Bureau of Economic Analysis

#### Mining's Decline Masks Improvement Elsewhere

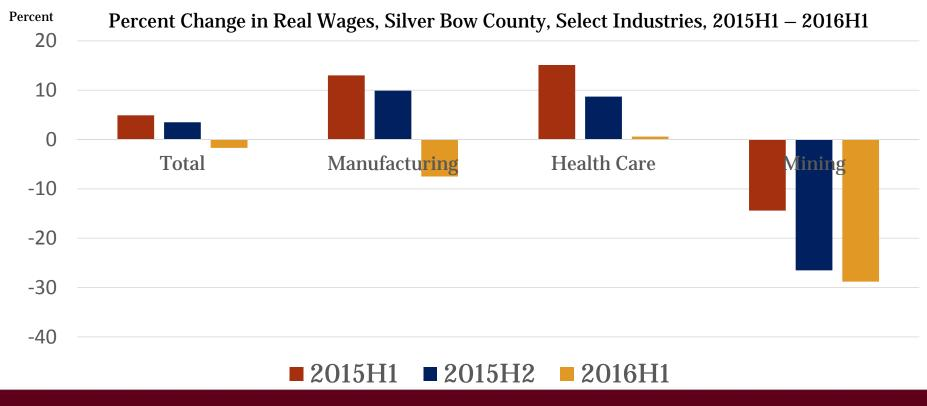
Growth in Real Nonfarm Earnings, Silver Bow County, 2014-15, Millions of Dollars





Source: U.S. Bureau of Economic Analysis

## Growth in Wages Stopped in 2016

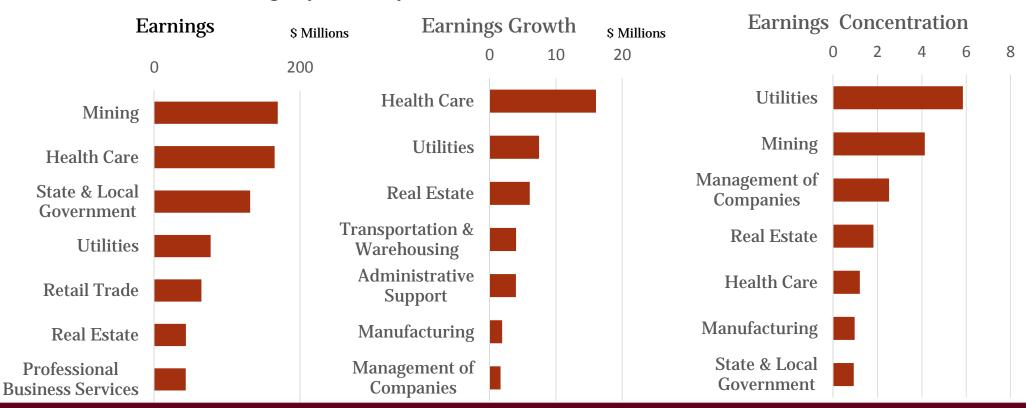




Source: U.S. Bureau of Labor Statistics, Quarterly Census of Employment and Wages

#### What Drives the Silver Bow County Economy?

Earnings by Industry, 2015, Millions of Real Dollars





Source: U.S. Bureau of Economic Analysis

#### **Butte Region – Top 10 Industries by Employment Concentration**

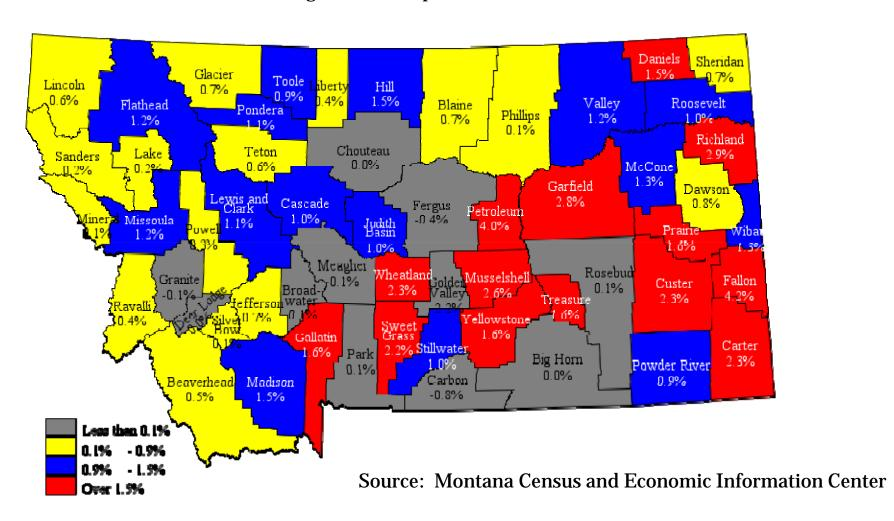
NAICS	Industry	Establishments	Employment	Wages (\$ mill.)
331	Primary Metal Manufacturing	4	130	\$5.4
025	Administration of Housing Programs, Urban Planning, and	2		
925	Community Development	2	Х	X
327	Nonmetallic Mineral Product Manufacturing	5	311	\$26.6
221	Utilities	15	673	\$67.2
312	Beverage and Tobacco Product Manufacturing	7	133	\$4.4
551	Management of Companies and Enterprises	9	240	\$15.1
623	Nursing and Residential Care Facilities	35	1414	\$39.8
212	Mining (except Oil and Gas)	7	445	\$33.1
622	Hospitals	6	2237	\$110.9
562	Waste Management and Remediation Services	12	96	\$3.9



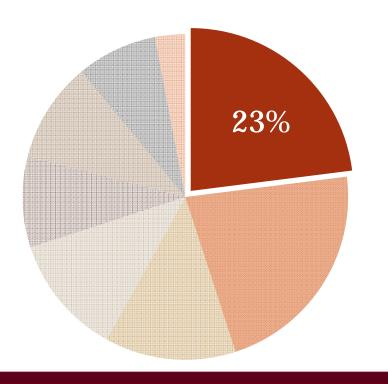
Source: Quarterly Census of Employment and Wages

#### Population Growth Since 2010 Reveals Changing Growth Patterns

Average Annual Population Growth, 2011-15



#### Outlook for Key Industries



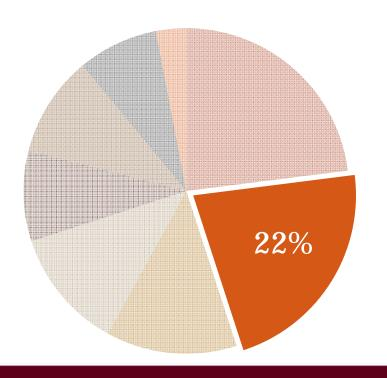
Mining:

**Commodity bust** 



Composition of Earnings in Silver Bow County's Basic Industries, 2014-16 Source: BBER and U.S. Bureau of Economic Analysis

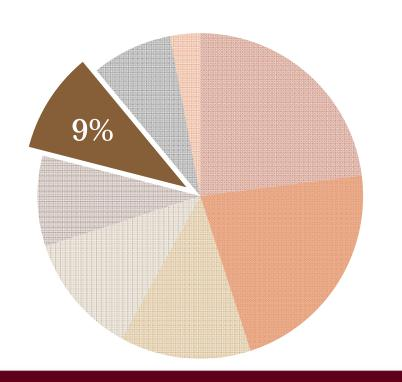
### Outlook for Key Industries



Montana Tech and State
Government:
Stability



### Outlook for Key Industries

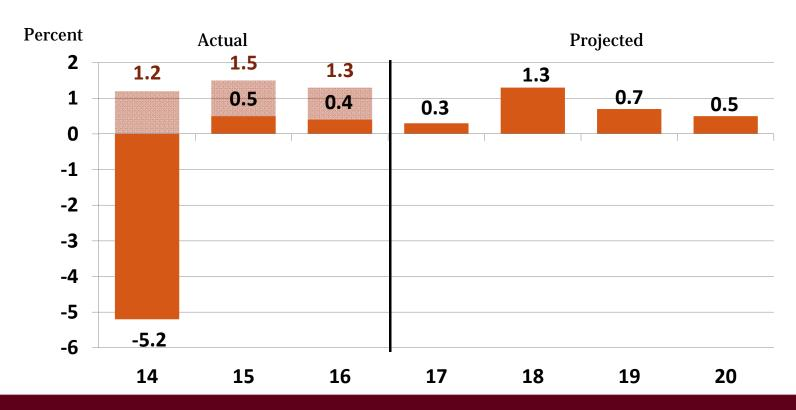


#### **Manufacturing:**

Strong dollar is a headwind

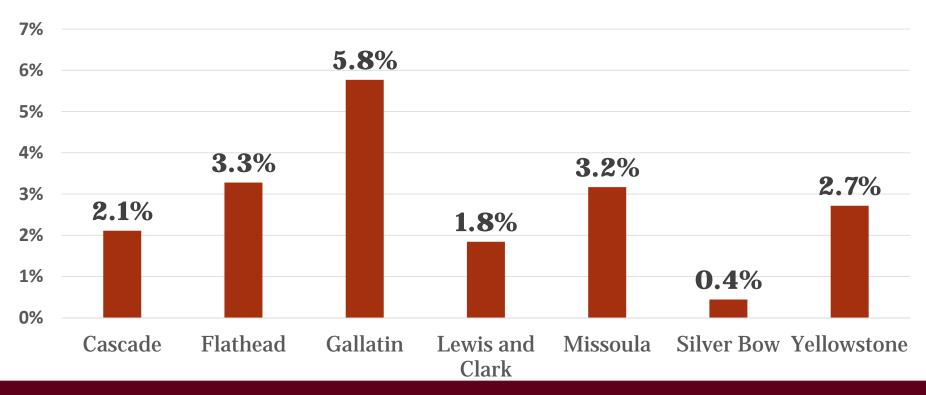


# Growth in Nonfarm Earnings, SW Montana, 2014-2020





# Average Projected Growth in Real Nonfarm Earnings, Percent, 2017-2020





Source: Bureau of Business and Economic Research

## Questions?

