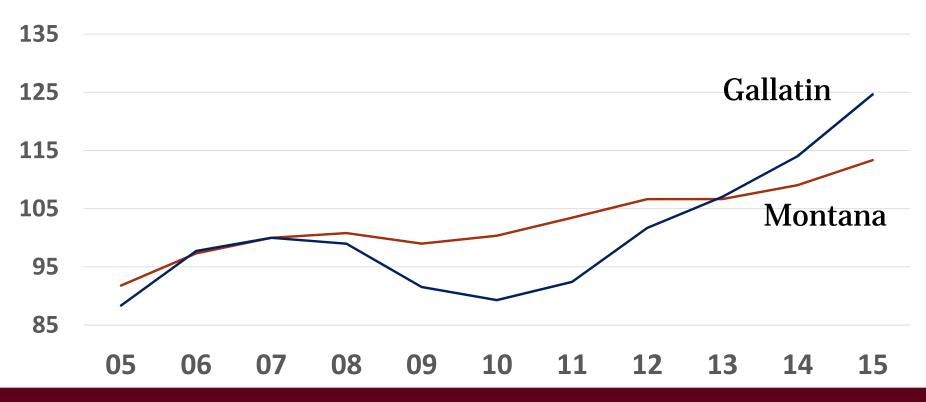


## Real Non-Farm Earnings, Gallatin County vs. Montana Index, 2007 = 100

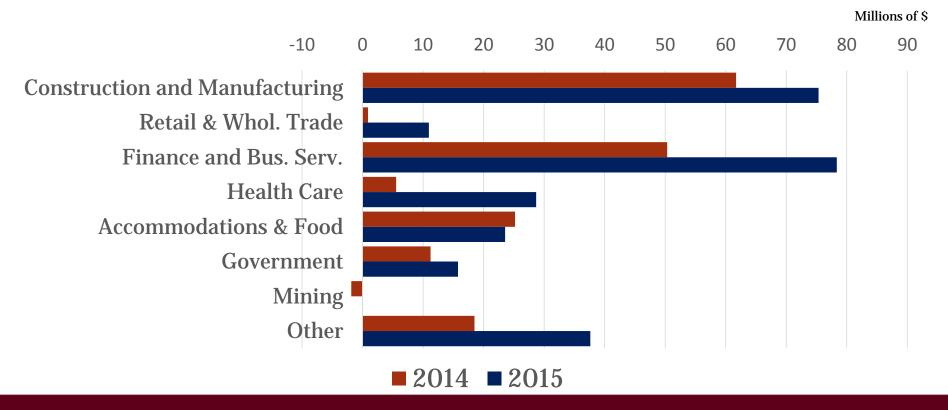




Source: U.S. Bureau of Economic Analysis

### Earnings Accelerated in 2015

Growth in Real Nonfarm Earnings, Gallatin County, 2014-15, Millions of Dollars

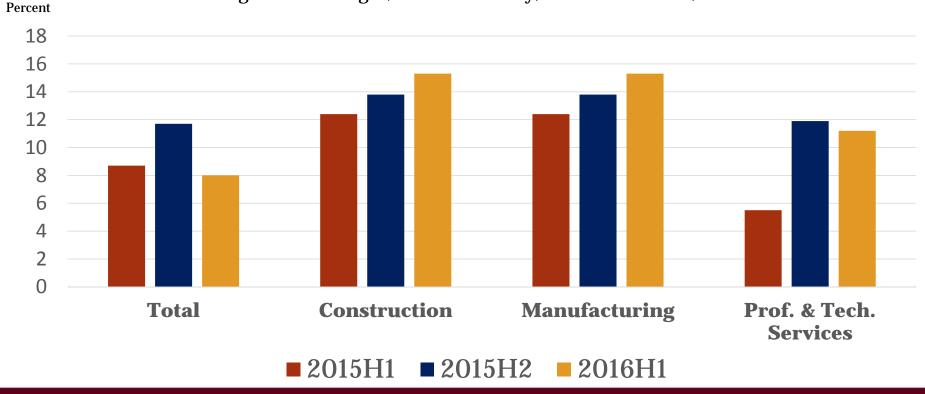




Source: U.S. Bureau of Economic Analysis

## No Sign of a Slowdown in Wage Growth

Percent Change in Real Wages, Gallatin County, Select Industries, 2015H1 – 2016H1

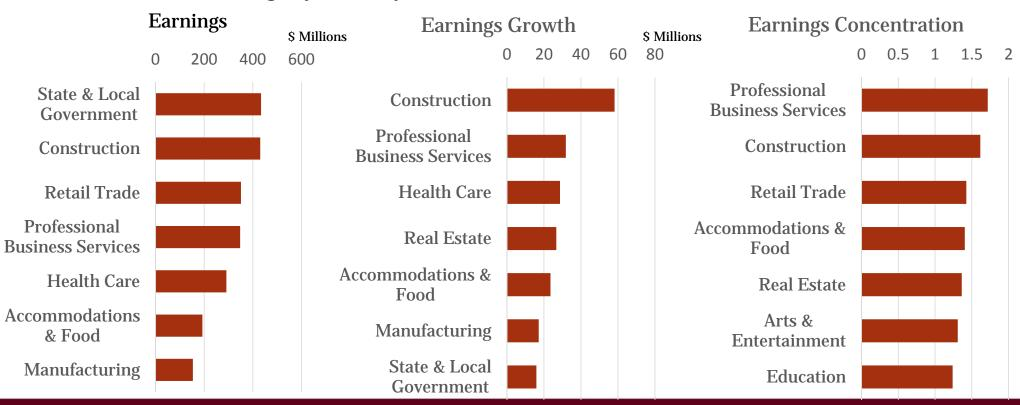




Source: U.S. Bureau of Labor Statistics, Quarterly Census of Employment and Wages

## What Drives the Gallatin County Economy?

Earnings by Industry, 2015, Millions of Real Dollars





Source: U.S. Bureau of Economic Analysis

#### Bozeman Region – Top 10 Industries by Employment Concentration

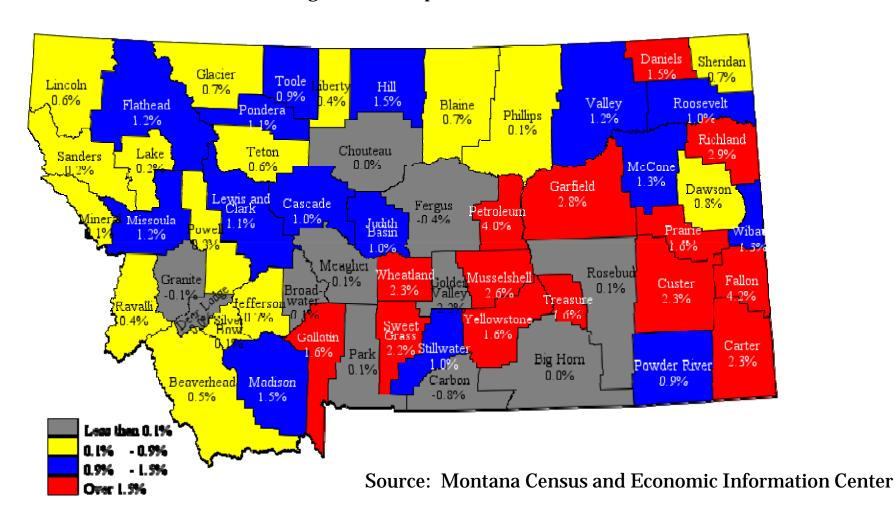
NAICS	Industry	Establishments	Employment	Wages (\$ mill.)
225	Electrical Equipment, Appliance, and Component	7	122	¢E 7
335	Manufacturing	/	122	\$5.7
314	Textile Product Mills	12	118	\$3.3
313	Textile Mills	3	Х	Х
487	Scenic and Sightseeing Transportation	4	Х	x
334	Computer and Electronic Product Manufacturing	18	260	\$14.1
339	Miscellaneous Manufacturing	42	695	\$28.7
326	Plastics and Rubber Products Manufacturing	5	134	\$4.7
493	Warehousing and Storage	4	103	\$3.3
323	Printing and Related Support Activities	15	317	\$13.1

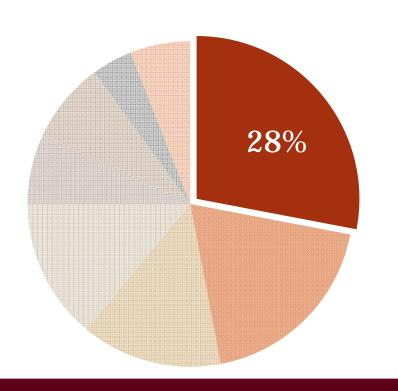


Source: Quarterly Census of Employment and Wages

#### Population Growth Since 2010 Reveals Changing Growth Patterns

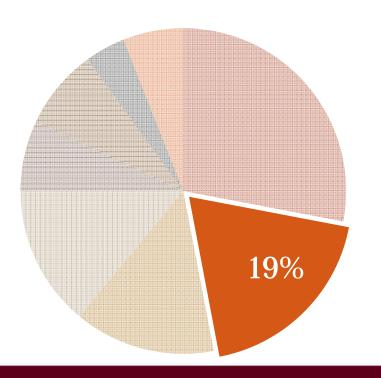
Average Annual Population Growth, 2011-15





MSU and State
Government
Enrollment and
Research Gains



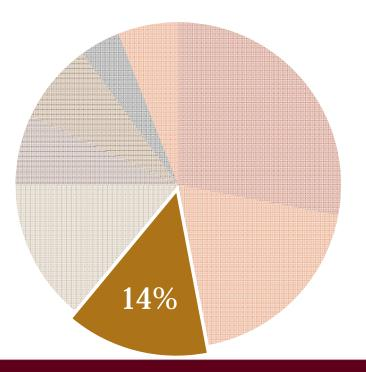


#### **Professional Services**

Software and High Tech Gains



Composition of Earnings in Gallatin County's Basic Industries, 2014-16 Source: BBER and U.S. Bureau of Economic Analysis

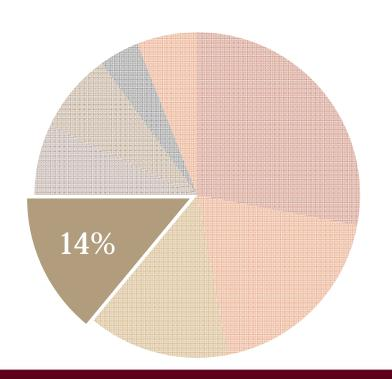


#### Manufacturing

Specialty and high tech leading the way



Composition of Earnings in Gallatin County's Basic Industries, 2014-16 Source: BBER and U.S. Bureau of Economic Analysis

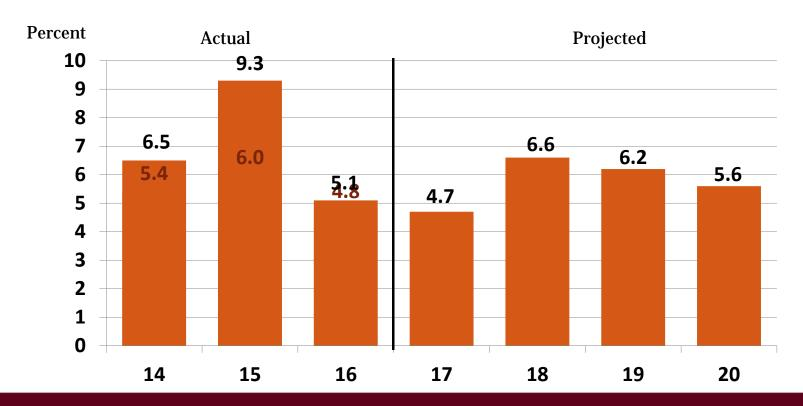


#### **Nonresident Travel**

Bozeman surpasses Billings in airport boardings



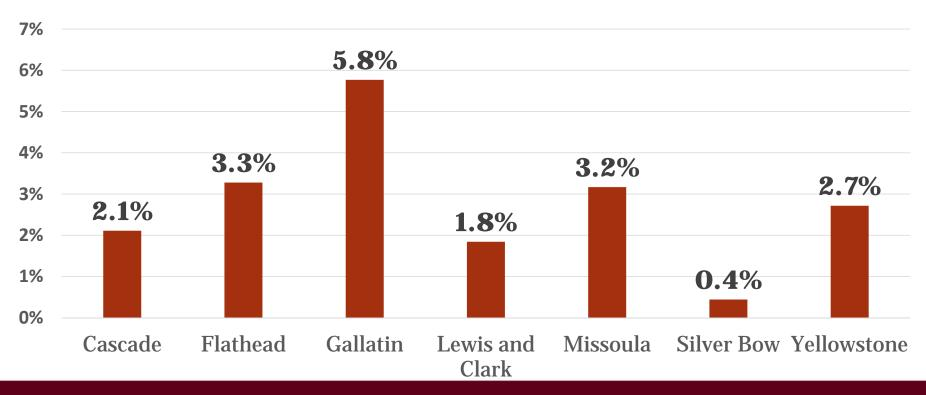
# Growth in Nonfarm Earnings, Gallatin County, 2014-2020





Source: BBER and U.S. Bureau of Economic Analysis

# Average Projected Growth in Real Nonfarm Earnings, Percent, 2017-2020





Source: Bureau of Business and Economic Research

## Questions?

