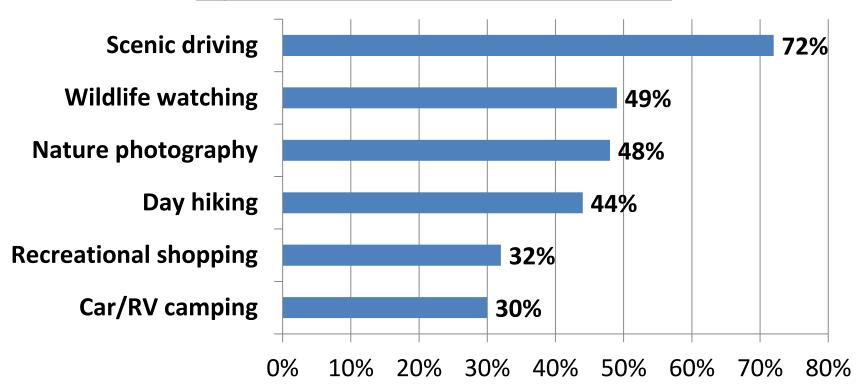


Visitors like it here!

Top Nonresident Vacationer Activities 2012





Nonresidents - By the Numbers in 2013

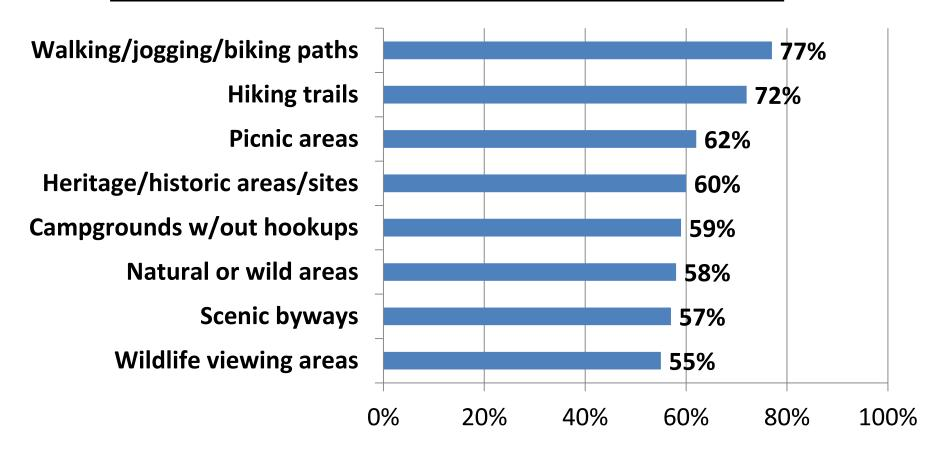
- 11 million nonresident visitors (+2%)
- \$3.5 billion in direct spending
- Spending up in the first 3 quarters
 - √Q1 +4% (\$151/day)
 - √Q2 +5% (\$142/day)
 - √Q3 +20% (\$162/day)



Photo: MT Office of Tourism

Residents like it here!

MT resident use of facilities and recreation areas in the state





Montanan's GOT LOST in MT



2013 by the numbers

- √ 4.2 million person trips
- √ 88% over 18 did outdoor recreation
- ✓ 95% say outdoor recreation is important to their quality of life

TOURISM&RECREATION RESEARCH

The Gov't. Shutdown Effect in MT October 2012 vs October 2013

National Park visitation down 64%



Airport deboardings down 6%



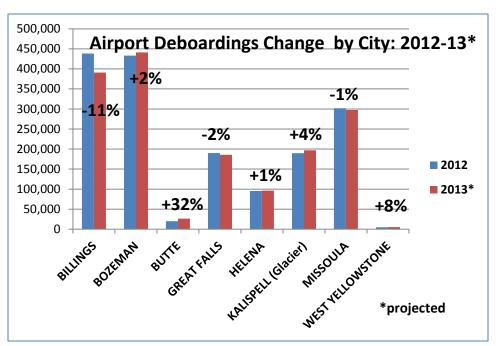
Amtrak ridership down 7%

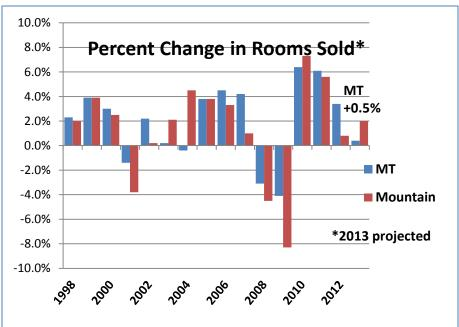


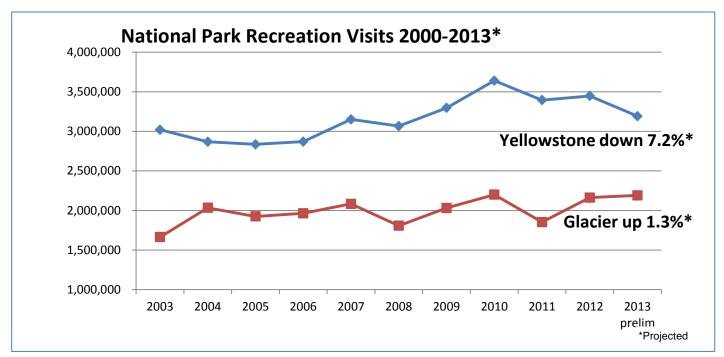
Rooms sold down 5%











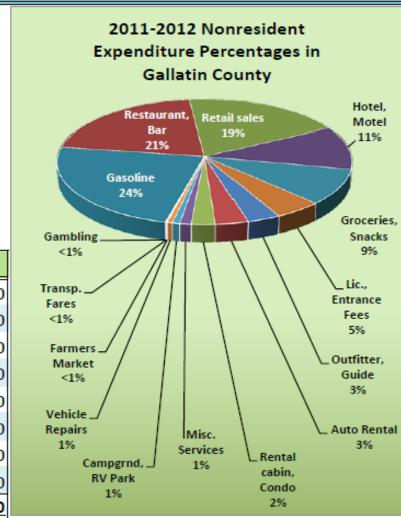


2011-2012 Nonresident Traveler Expenditures & Economic Contribution in Gallatin County (in 2012 \$s)

2011-2012 (2-year avg.) Nonresident Traveler Expenditures in Gallatin County



Table 1 - Total Nonresident Spending in Gallatin County*, [◊]					
Gasoline	\$131,750,000	Auto Rental	\$18,070,000		
Restaurant, Bar	\$115,950,000	Rental cabin, Condo	\$13,320,000		
Retail sales	\$105,900,000	Misc. Services	\$6,420,000		
Hotel, Motel	\$62,300,000	Campgrnd, RV Park	\$4,040,000		
Groceries, Snacks	\$51,480,000	Vehicle Repairs	\$2,930,000		
Lic., Entrance Fees	\$26,950,000	Farmers Market	\$600,000		
Outfitter, Guide	\$18,610,000	Transp. Fares	\$280,000		
		Gambling	\$200,000		
		TOTAL	\$558,800,000		



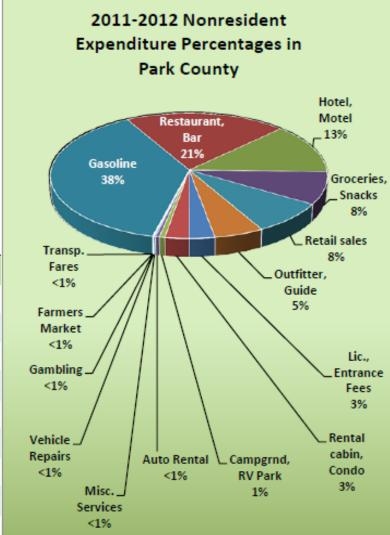


2011-2012 Nonresident Traveler Expenditures & Economic Contribution in Park County (in 2012 \$s)

2011-2012 (2-year avg.) Nonresident Traveler Expenditures in Park County



Table 1 - Total Nonresident Spending in Park*, [◊]					
Gasoline	\$76,980,000	Rental cabin, Condo	\$5,150,000		
Restaurant, Bar	\$41,470,000	Campgrnd, RV Park	\$1,220,000		
Hotel, Motel	\$26,010,000	Auto Rental	\$810,000		
Groceries, Snacks	\$17,000,000	Misc. Services	\$320,000		
Retail sales	\$16,560,000	Vehicle Repairs	\$130,000		
Outfitter, Guide	\$10,730,000	Gambling	\$130,000		
Lic., Entrance Fees	\$5,550,000	Farmers Market	\$50,000		
		Transp. Fares	\$10,000		
		TOTAL	\$202,120,000		



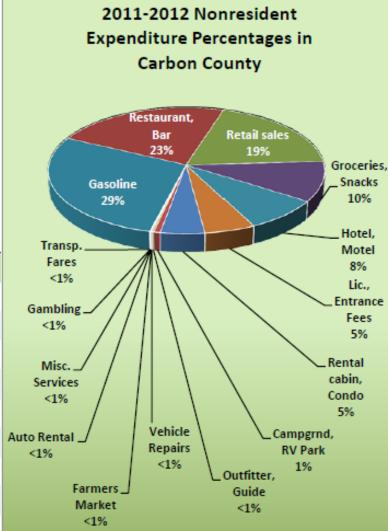


2011-2012 Nonresident Traveler Expenditures & Economic Contribution in Carbon County (in 2012 \$s)

2011-2012 (2-year avg.) Nonresident Traveler Expenditures in Carbon County



			٥			
Table 1 - Total Nonresident Spending in Carbon County*,0						
Gasoline	\$26,340,000	Campgrnd, RV Park	\$650,000			
Restaurant, Bar	\$20,820,000	Outfitter, Guide	\$190,000			
Retail sales	\$17,910,000	Vehicle Repairs	\$110,000			
Groceries, Snacks	\$9,500,000	Farmers Market	\$40,000			
Hotel, Motel	\$7,660,000	Auto Rental	\$40,000			
Lic., Entrance Fees	\$4,960,000	Misc. Services	\$30,000			
Rental cabin, Condo	\$4,400,000	Gambling	\$10,000			
		Transp. Fares	Insufficient Sample Size			
		TOTAL	\$92,660,000			



2014

- 57% MT business owners expect an increase (some as high as 10%)
- Nationally expect a 2% increase in domestic travel and 5% increase in international travel



TOURISM&RECREATION RESEARCH

