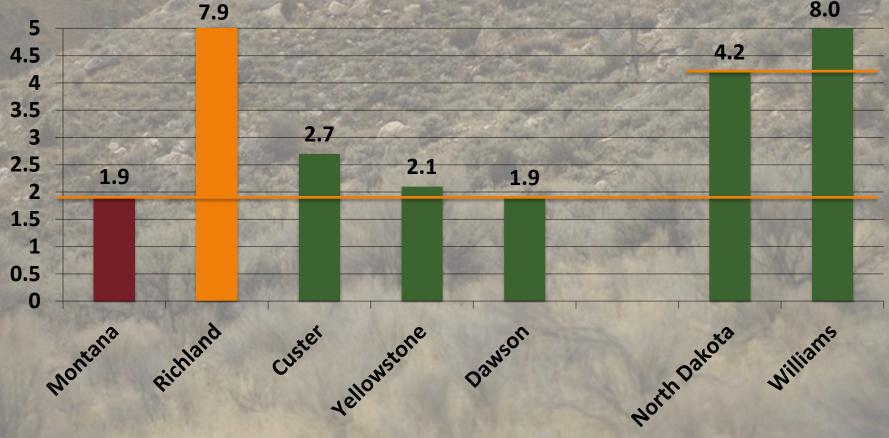
# Local Outlook: Richland County

**By Paul E. Polzin** Director Emeritus Bureau of Business and Economic Research The University of Montana

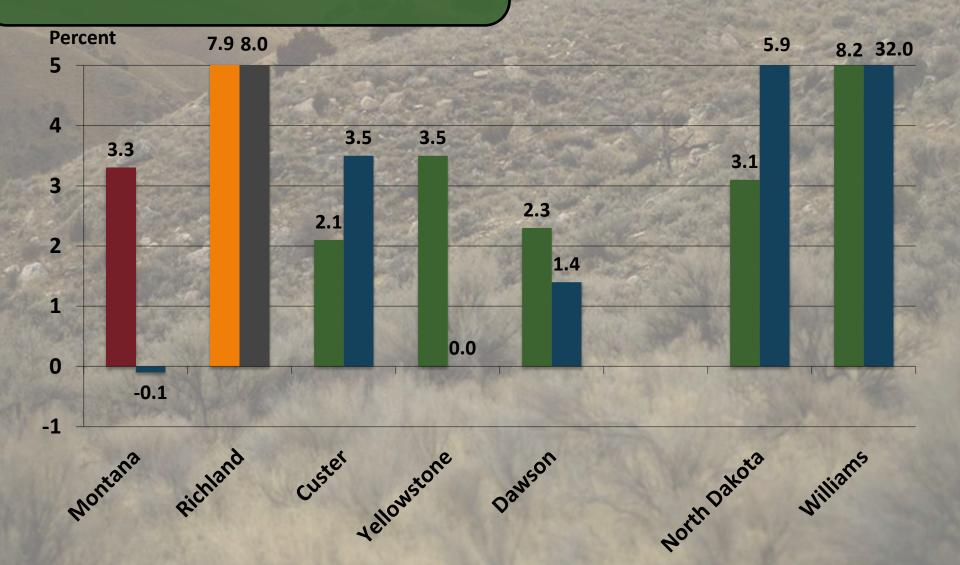
#### **Annual Percent Change in Nonfarm Earnings** (in Constant Dollars), 2001-2011

Percent

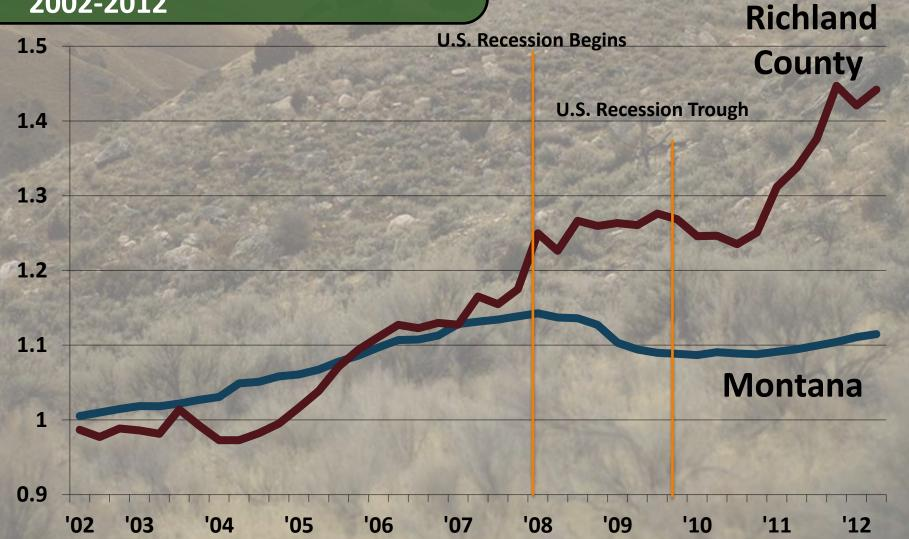
8.0



#### Annual Percent Change in Nonfarm Earnings (in Constant Dollars), 2001-07 and 2007-11



#### Nonfarm Employment, Richland County and Montana, Seasonally Adjusted, 2002-2012



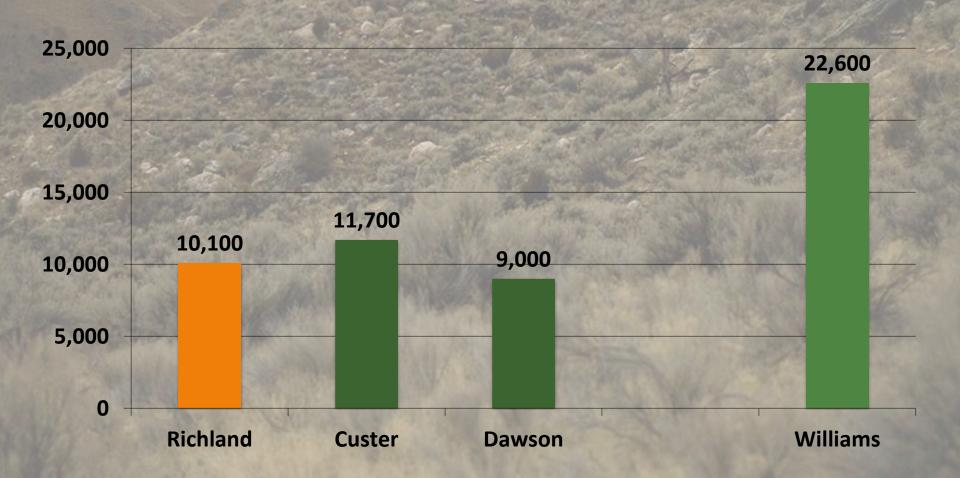
# Montana's Regional Health Care Industries

## Definition of Health Care

#### NAICS Code

62	Health Care
621	Ambulatory Health Care Services
622	Hospitals
623	Nursing and Residential Care Facilities

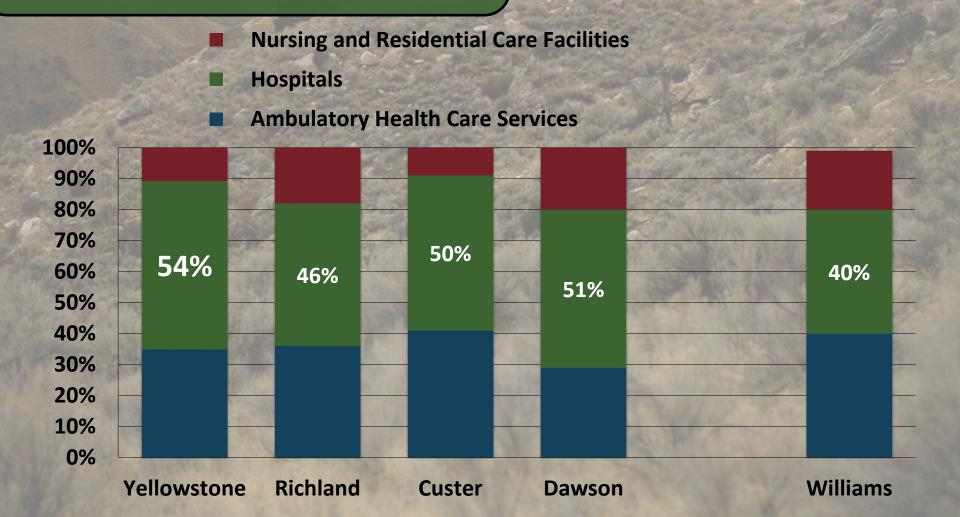
#### Population



#### Health Care Earnings (millions of 2011 dollars)



#### **Composition of Health Care Industry**



#### NAICS 62, Health Care Industry Growth 2001-2011, Percent Change, Constant Dollars



#### Montana, Dakota Utilities Rocky Mountain Region

- MDU provides service to 81,969 customers in our service territory
- Our service territory is Montana and Wyoming
  - Montana is all gas service
  - Wyoming is electric, gas and combination gas and electric

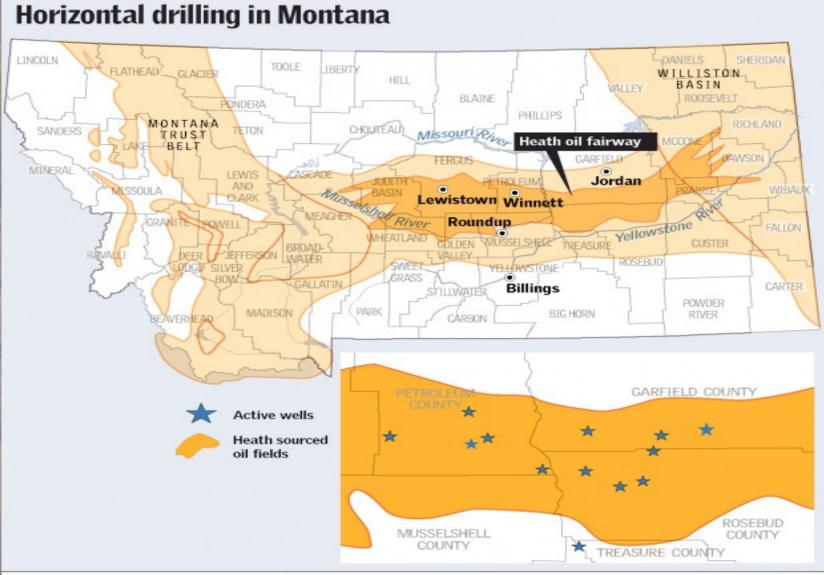


### Rocky Mountain Region Customer Counts

90.000

90,000			and the second second		30
80,000		and the second	0.700	8,810	8,914
70,000	8,392	8,641	8,738	0,010	
60,000	78,610	79,744	80,547	81,319	81,969
50,000					
40,000	64,094	64,960	65,643	66,309	66,848
30,000					
20,000					
10,000					
0	6,124	6,143	6,166	6,200	6,207
	2007	2008	2009	2010	2011
Electric Gas Combination					
Average growth at about 1% per year					

#### **Health Shale Play**



Source: www.endeavourcorp.com/\_presentations/20120105%20Pritchard%20Capital%20Energize%202012%20Conf.pdf

#### **Key Points of the Play**

- The shale formation is 250 miles wide East to West and 150 miles North to South
- The formation varies 10 to 40 feet in thickness
- 350 wells have been sunk into the shale play in the last 80 years
- The play is currently being evaluated with state of the art drilling technology to see if its economically viable.

## Richland County's Economic Base 2011-2013

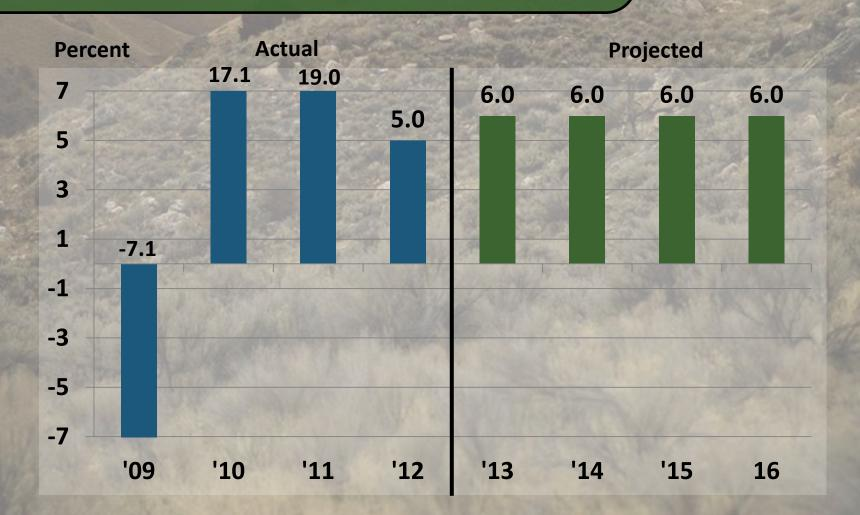
- Other
- Federal Government
- Manufacturing
- Transportation
- Ag. And Related
- Oil

Construction

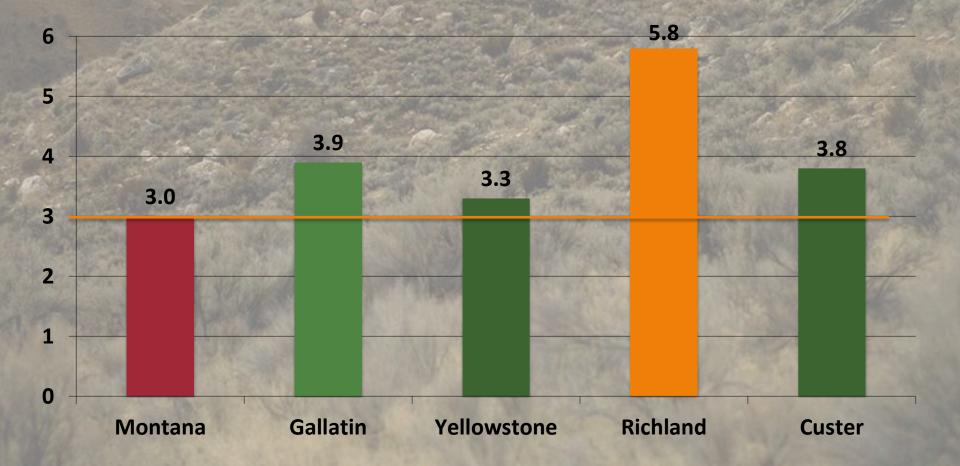
9%	G
6%	Stable at Best
9%	Prospects Good
22%	Energy Growth
24%	<b>Prospects Good</b>
30%	???

**Growth Expected** 

## Actual and Projected Change in Nonfarm Earnings, Richland County, 2009-2016



Projected Annual Percent Change in Nonfarm Labor Income (in Constant Dollars) 2012-2016



# **Questions?**