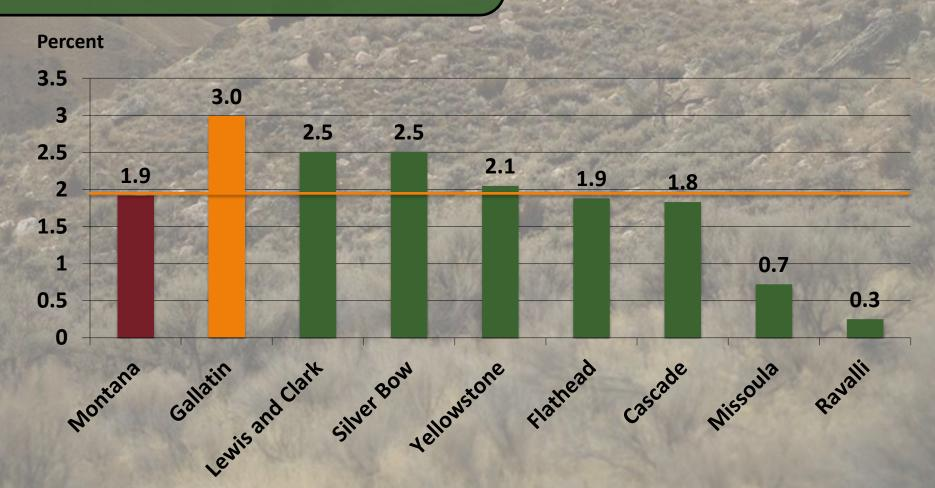
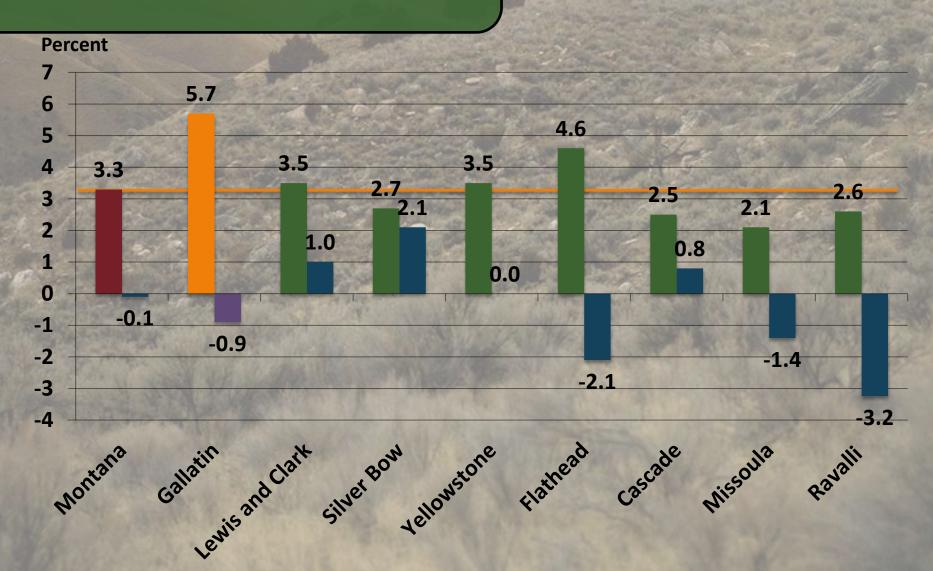


Annual Percent Change in Nonfarm Labor Income (in Constant Dollars), 2001-2011







Nonfarm Employment and Inflation Adjusted Wages and Salaries, Seasonally Adjusted, Gallatin County





## **Definition of Health Care**

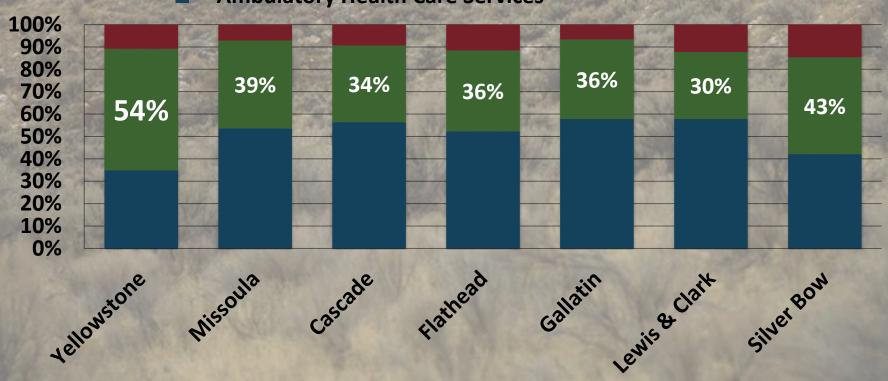
NAICS Code	
62	Health Care
621	<b>Ambulatory Health Care Services</b>
622	Hospitals
623	<b>Nursing and Residential Care Facilities</b>



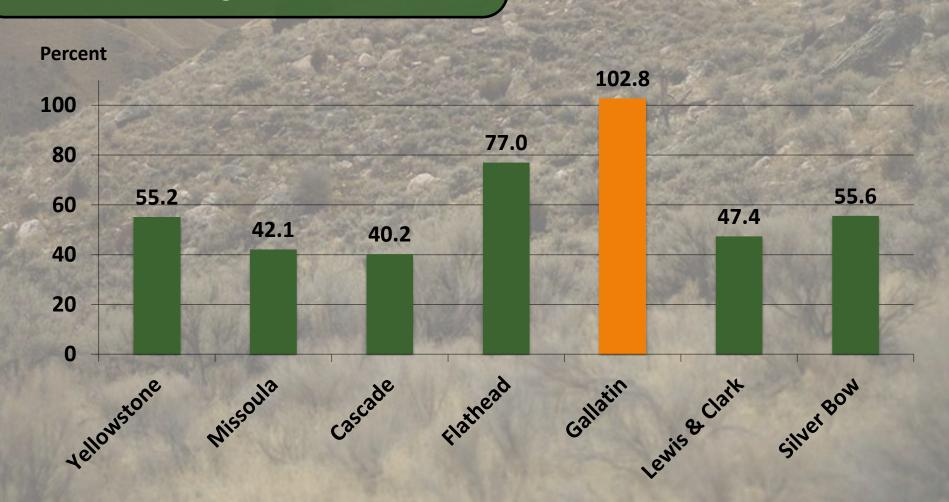


## **Composition of Health Care Industry**

- Nursing and Residential Care Facilities
- Hospitals
- Ambulatory Health Care Services



NAICS 62, Health Care Industry Growth 2001-2010, Percent Change, Constant Dollars



## Gallatin County's Economic Base 2011-2013

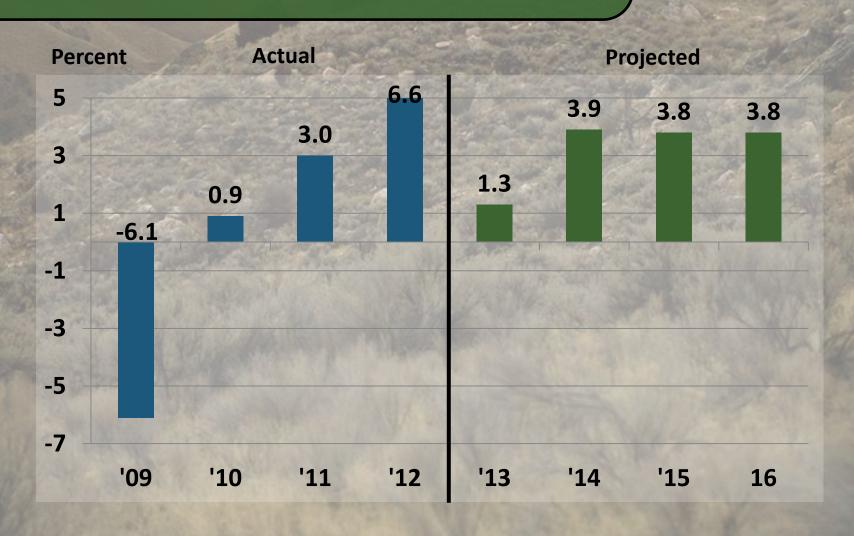
<ul> <li>Other Basic Industries</li> </ul>	6%	
Federal Government	10%	Stable at Best
<ul> <li>Nonresident Travel</li> </ul>	11%	<b>Modest Growth</b>
• Trade Center *	24%	RightNow's Future?
Manufacturing	18%	Stable
<ul> <li>MSU and State Gov't</li> </ul>	31%	Pay Freeze Over
<ul> <li>Nonresident Travel</li> <li>Trade Center *</li> <li>Manufacturing</li> </ul>	11% 24% 18%	Modest Growth RightNow's Future Stable

Construction

\* Including professional services

**Recovery has Started** 

## Actual and Projected Change in Nonfarm Earnings, Gallatin County, 2009-2016



Projected Annual Percent Change in Nonfarm Labor Income (in Constant Dollars) 2012-2016

