# 2009 Montana Agricultural Outlook

#### George Haynes

Department of Agricultural Economic & Economics MSU Extension



Data Source: National Agricultural Statistics Service Montana Field Office

MONTANA STATE UNIVERS

## Highlights

2008 was a very good year in Montana

- High grain prices
- Above average grain production
- Continuing story linkage between agricultural commodities and energy
  - Influence of corn and other crops



# Highlights

### 2009 Outlook

- Wheat and other grains
  - Above average prices, but watch supply response
  - India, China
- Cattle
  - Brucellosis
  - High hay prices

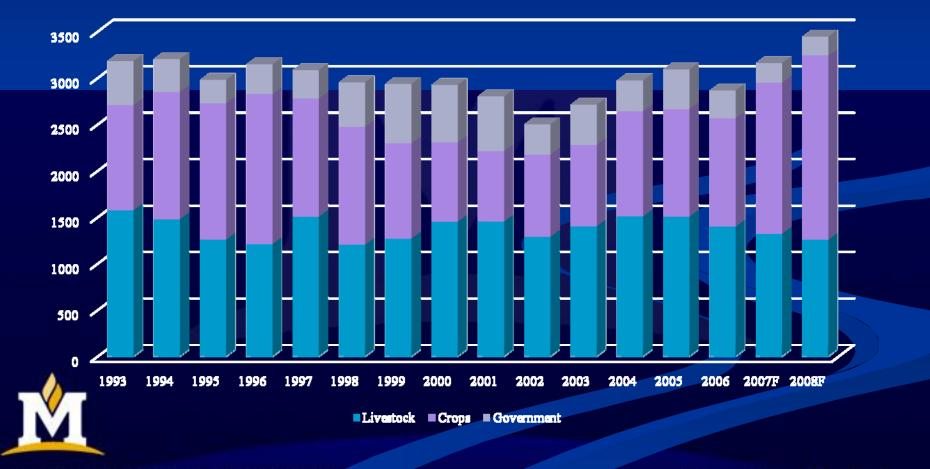


Consumer demand

MONTANA STATE UNIVERS

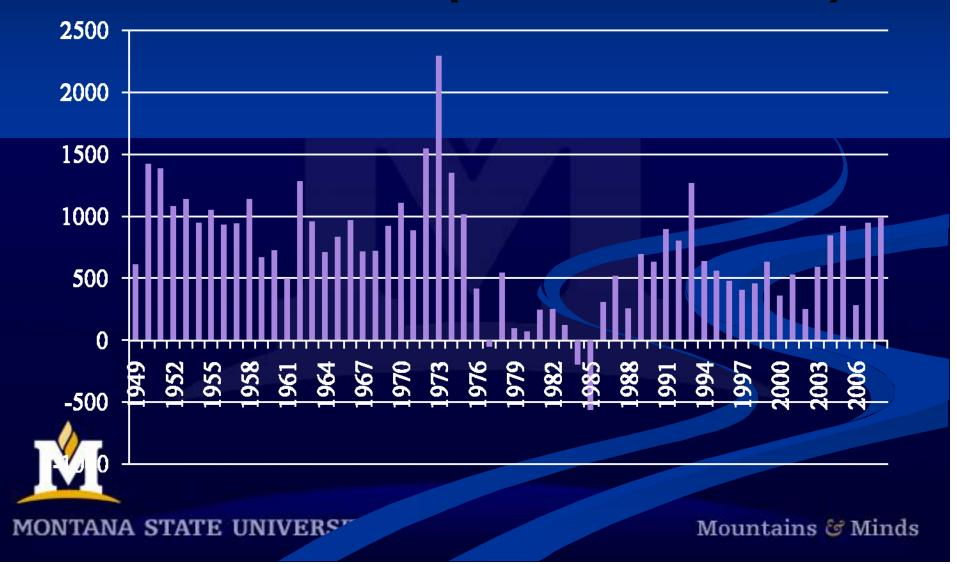
### Cash Receipts and Government Payments, Montana 1993 – 2008 (million 2008\$)

**Payment Inflation Adjusted** 

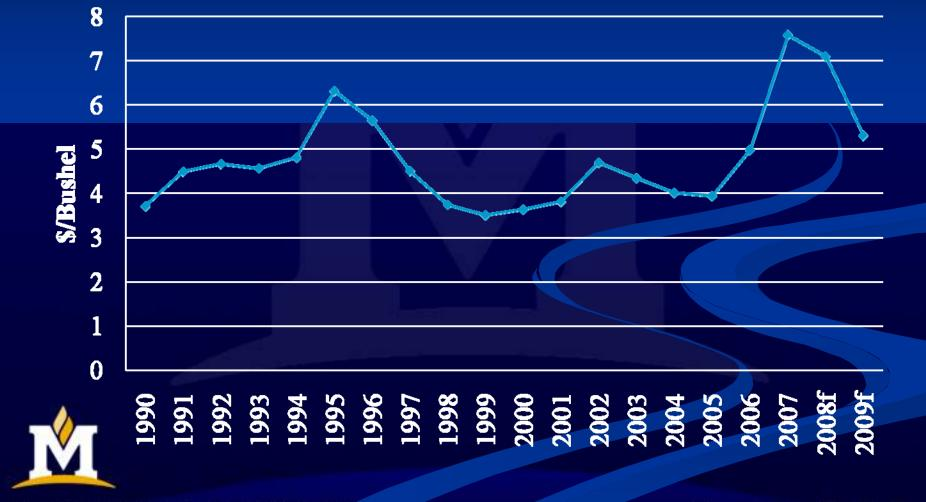


MONTANA STATE UNIVERS

### Montana Net Farm Income 1949 – 2008 (million 2008\$)

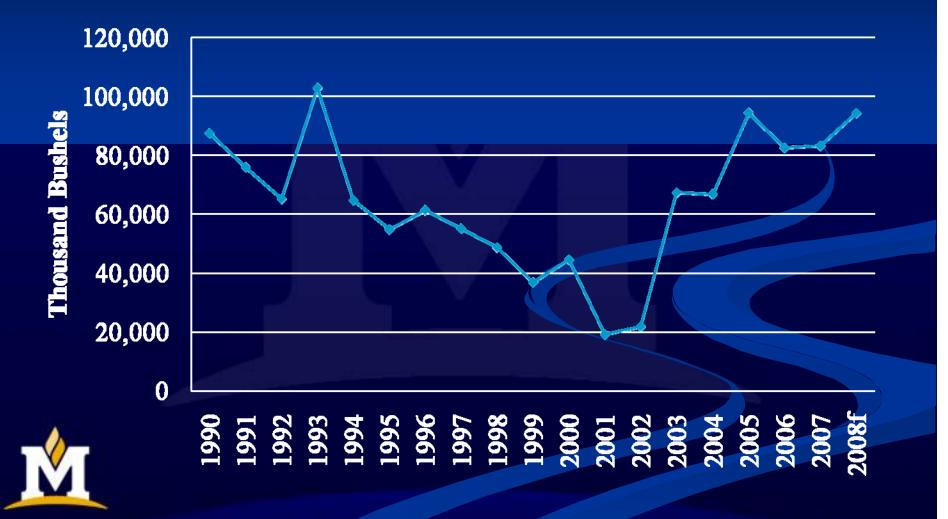


#### Winter Wheat Prices 1990 – 2009f



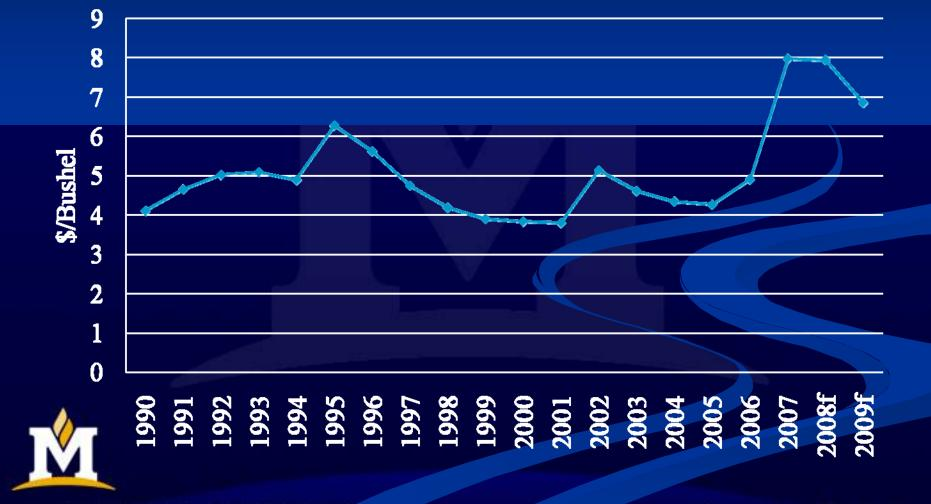
MONTANA STATE UNIVERS

### Montana Winter Wheat Production 1990-2008



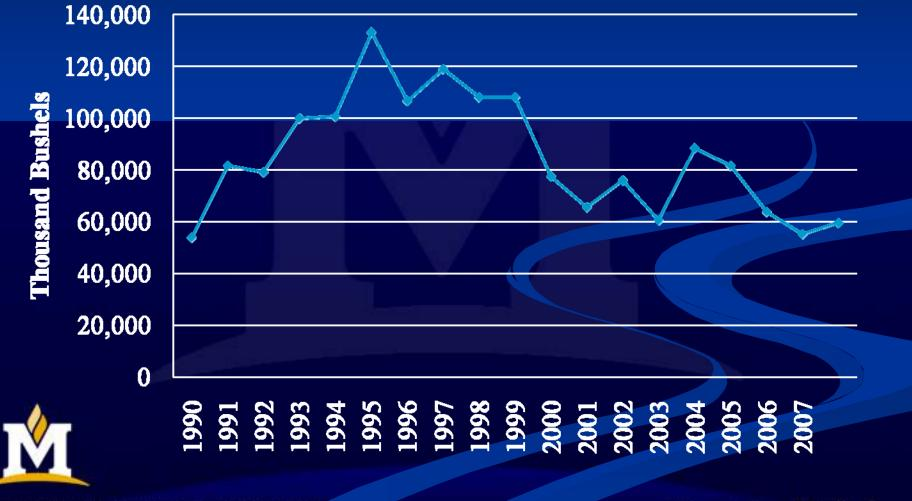
MONTANA STATE UNIVERS

#### Spring Wheat Prices 1990–2009f



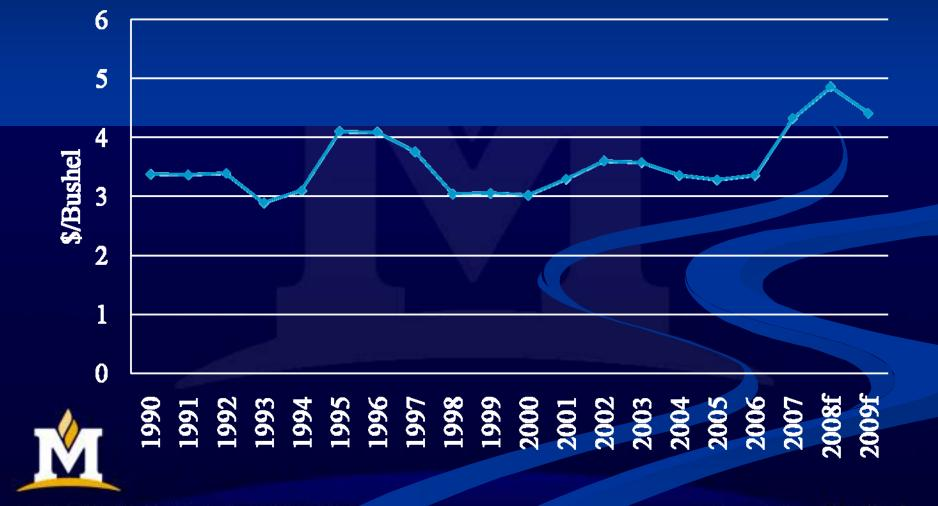
MONTANA STATE UNIVERS'

### Montana Spring Wheat Production 1990-2008



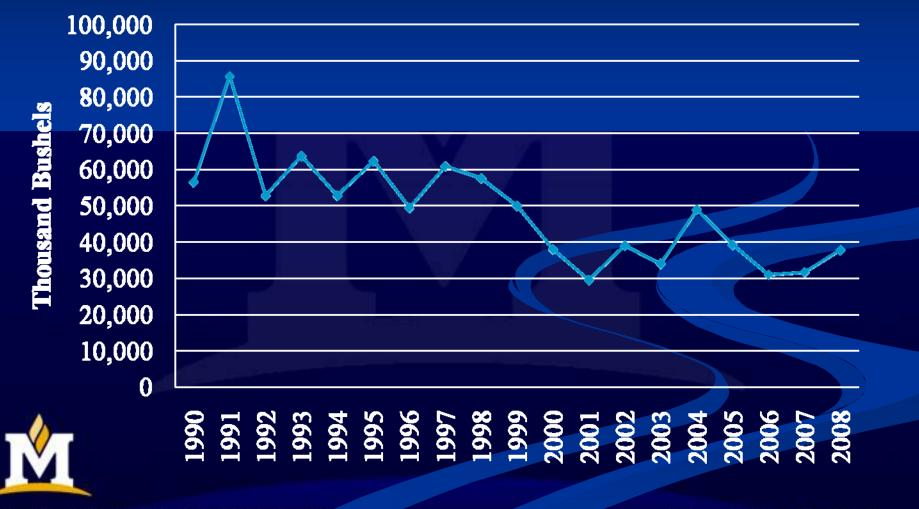
MONTANA STATE UNIVERS

#### All Barley Prices 1990–2009f



MONTANA STATE UNIVERS

#### **Barley Production, 1990-2008**



MONTANA STATE UNIVERS

### Futures Prices (01/16/09)

	Location	12/08	3/09	5/09	7/09
	Minneapolis Grain Exchange				
	Hard Red Spring Wheat	653	649	650	660
	Hard Red Winter Wheat	556	556	556	556
	Kansas City Board of Trade Wheat	609	620	630	641
	Chicago Board of Trade				
	Corn	391	402	412	423
IONTA	ANA STATE UNIVERS		I	Mountains	& Minds

### **Global Wheat Market Shares**

	Country	2007/08	shares	2008/09	shares	
		mmt	0⁄0	mmt	%	
	Australia	13.00	2.2	22.00	3.2	
	Canada	20.60	3.4	25.40	3.7	
	China	106.00	17.6	114.00	16.8	
	EU-27	120.86	20.0	147.00	21.6	
	India	74.89	12.4	78.40	11.5	
	<b>Russian Federation</b>	48.00	8.0	60.00	8.8	
	U.S.	56.25	9.3	68.03	10.0	
	Other	163.70	27.1	165.37	24.3	
			100.0		100.0	
M	Total Intana state univers:	603.30	100.0	680.20 Mountair	100.0 ns & Mind	S
				mountui		

### Global & US Wheat Market (current situation)

#### World

- 2008 Wheat Production  $\rightarrow 12\%$  Higher than 2007
  - Strong prices (supply response) 680 mmt (08), 603 mmt (07)
- Global Ending Wheat Stocks up from last year
  - 110 mmt in 2007 to 144.4 mmt in 2008
- - 2008 Wheat Production 21% Higher than 2007
  - US Ending Wheat Stocks up substantially

MONTANA STATE UNIVERS

International Trade - WheatWheat exports are expected to decline

Stronger dollar

More foreign competition (weather related)



### Montana Wheat Outlook (forecast)

- 2009 W. Wheat Plantings  $\rightarrow$  ?
- 2009 Production (Forecast) → ???

-MT 2009 All Wheat Price: \$ ???

- -Early 2009 prices soften
- -Late 2009 two important factors

-Demand – worldwide economic conditions (China/India)

-Supply – worldwide growing conditions



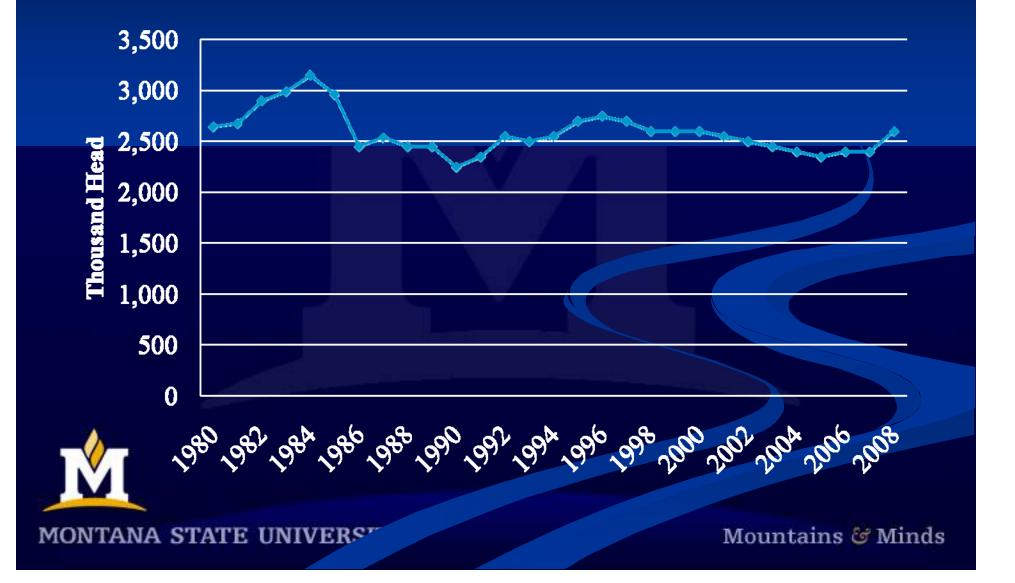
MONTANA STATE UNIVERS

# Livestock Outlook

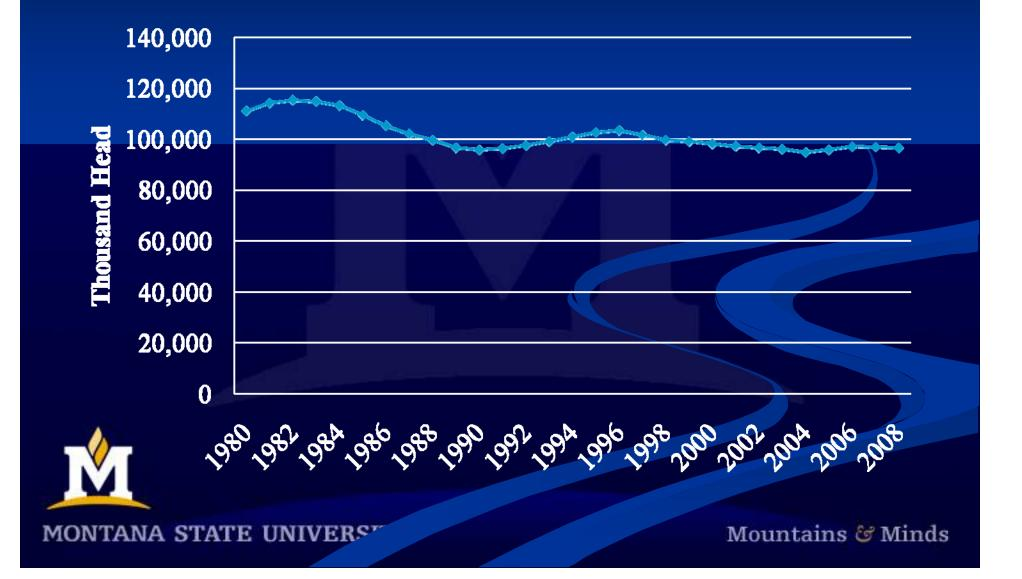
Cattle



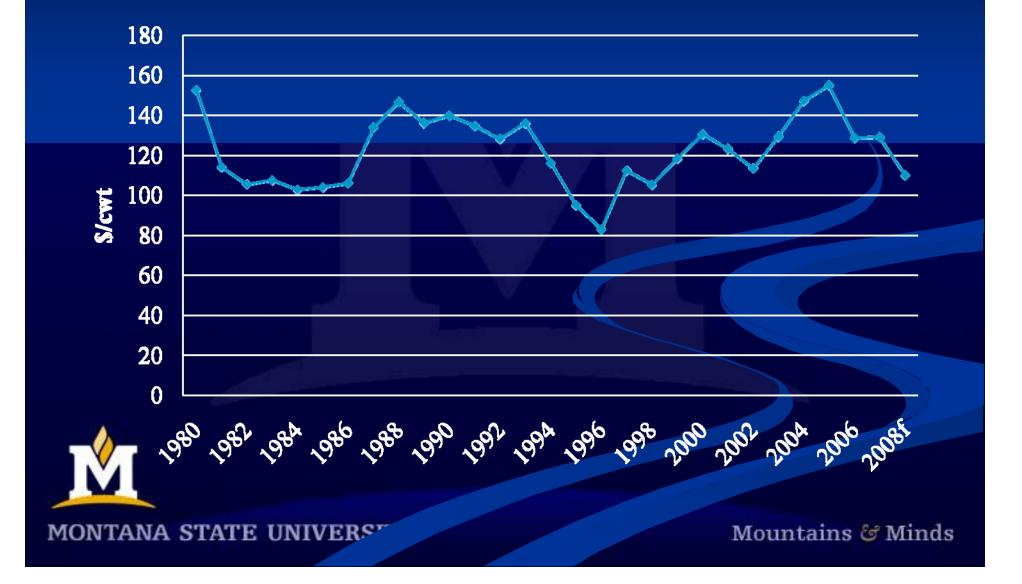
#### Montana Cattle Inventory (Jan. 1)



### U.S. Cattle Inventory (Jan. 1)



### **Montana Calf Prices**



### Futures Prices (01/16/09)

Location	06/09	09/09	12/09			
Chicago Mercantile Exchange						
Live Cattle	86.20	90.00	91.75			
Feeder Cattle	97.40	98.50	98.70			
IONTANA STATE UNIVERST	Mountains & Minds					

### **Cattle Outlook**

#### 2008/09

- Brucellosis
  - Testing costs + some price discount
- Higher hay and grain prices put downward pressure on . . .
  - cattle inventories and
  - feeder/stocker cattle prices
  - ethanol effects
    - Higher demand for corn + byproduct (DDG)
  - Consumer demand and quality

MONTANA STATE UNIVERS

### Questions

